2020 2021 YEAR OF THE CAT





Callignee

And Traralgon

South

CRICKET

CLUB



OFFICE BEARERS

PRESIDENT Vaughan Penrose

VICE PRESIDENT Jason Sumner
SECRETARY Peter Duncan
TREASURER Dale Fleming

ASSISTANT SECRETARY (MYCRICKET) Cameron McDonald

ASSISTANT TREASURER

Junior Coordinator

Rory Hare

SPONSORSHIP AND GRANTS CO-ORDINATOR

COVID OFFICER

LVDCA SENIOR DELEGATES

David Cooper

Matthew Payne

Vaughan Penrose

LVDCA JUNIOR DELEGATES Rory Hare
GENERAL COMMITTEE Paul Veitch
Tim Derham

GROUNDSTAFF Vaughan Penrose Neville Penrose

Daniel Nichols Steve Webley

Luke Bence Ace Wilhelm

Stuart Stevenson Luke Wilson

COACHING/SELECTION COMMITTEE

COACH Davin Charleston

A GRADE CAPTAIN Ben Julin

B GRADE CAPTAIN

Declan Wilson

C GRADE CAPTAIN

Dale Fleming

UNDER 10 COACH Ben Ottery

UNDER 12 COACH John Lambourn

UNDER 14 COACH
UNDER 10 TEAM MANAGER
Erin Reisley
UNDER 12 TEAM MANAGER
Jason Pass

UNDER 14 TEAM MANAGER Tom Hagley

LIFE MEMBERS

Bill Bishop	1965	Robert Clough	2001	Rudi Bence (Dec)	2015
Angus Reid	1965	Bradley Foster	2004	Tim Derham	2017
Wes Pump (Dec)	1996	Andrew England	2009	Paul Veitch	2018
Michael Thompson	1996	Craig McDonald	2009	David Cooper	2019
John Black	1996	Jov Derham	2015	Peter Duncan	2020

PAST COMMITTEE

			President	Vice President	Secretary	Treasurer	Coach
1985	/	1986	Max Miles		Greg Williams	Mike Thompson	Wes Pump
1986	/	1987	Max Miles		Greg Williams	Mike Thompson	Rob Clouch
1987	/	1988	Max Miles		Geoff Cartwright	Mike Thompson	Rob Clouch
1988	/	1989	Greg Williams	Wes Pump	Mike Thompson	Geoff Cartwright	Rob Clouch
1989	/	1990	Greg Williams	Wes Pump	Mike Thompson	Bob Allen	Ken McQualter
1990	/	1991	John Black	Wes Pump	Mike Thompson	Bob Allen	Ken McQualter
1991	/	1992	John Black	Wes Pump/Paul Noble	Mike Thompson	Bob Allen	Andrew McMahon
1992	/	1993	John Black	Paul Noble	Mike Thompson	Bob Allen	Andrew McMahon
1993	/	1994	John Black	Bill Miller	Mike Thompson	Bob Allen	Andrew McMahon
1994	/	1995	John Black	Bill Miller	Irene Carroll	Peter Duncan	Rick Hoeban
1995	/	1996	John Black	Bill Miller	Irene Carroll	Peter Duncan	Nigel Foenander
1996	/	1997	John Black	Brad Foster	Irene Carroll	Peter Duncan	Nigel Foenander
1997	/	1998	John Black	Brad Foster	Irene Carroll	Theo Thiessling	Nigel Foenander
1998	/	1999	John Black	Brad Foster	Dave Cooper	Theo Thiessling	A Carroll / K Wells
1999	/	2000	John Black	Brad Foster	Tony Cooper	Ray Burgess	Rob Clouch
2000	/	2001	John Black	Brad Foster	Narelle Musgrove	Ben Richardson	Rob Clouch
2001	/	2002	John Black	Brad Foster	Tony Cooper	Ben Richardson	Matt Larkin
2002	/	2003	John Black	Brad Foster	Dave Cooper	Helen Clough	Matt Larkin
2003	/	2004	John Black	Brad Foster	Dave Cooper	Helen Clough	Matt Larkin
2004	/	2005	John Black	Chris Foulkes	Sally Anderson	Theo Thiessling	Peter Ingwersen
2005	/	2006	Matt Larkin	John Black	Sally Anderson	Theo Thiessling	P Ingwersen / M Larkin
2006	/	2007	Matt Larkin	John Black	Ben Richardson	Theo Thiessling	Davin Charleston
2007	/	2008	Brad Foster	John Black	Ben Richardson	Joy Derham	Alexander Waters
2008	/	2009	Rudi Bence	John Black	Ben Richardson	Joy Derham	Steve Mesaric
2009	/	2010	Rudi Bence	Tim Derham	Ben Richardson	Joy Derham	Davin Charleston
2010	/	2011	Rudi Bence	Tim Derham	Ben Richardson	Joy Derham	Davin Charleston
2011	/	2012	Rudi Bence	Tim Derham	Craig McDonald	Joy Derham	Michael Bloomfield
2012	/	2013	Rudi Bence	Tim Derham	Craig McDonald	Joy Derham	Michael Bloomfield
2013	/	2014	Rudi Bence	Tim Derham	Craig McDonald	Joy Derham	Robert Webber
2014	/	2015	Rudi Bence	Tim Derham	Craig McDonald	Joy Derham	Robert Webber
2015	/	2016	Peter Duncan	Rudi Bence	Craig McDonald	Joy Derham	Daniel Nichols
2016	/	2017	Peter Duncan	Rudi Bence	Craig McDonald	Joy Derham	Daniel Nichols
2017	/	2018	Peter Duncan	Rudi Bence	Michael Chapman	Jason Sumner	Ben Julin
2018	/	2019	Peter Duncan	Rudi Bence	Michael Chapman	Jason Sumner	Ben Julin
2019	/	2020	Vaughan Penrose	Jason Sumner	Jack Blythman/Declan Wilson	Dale Fleming	Davin Charleston
2020	/	2021	Vaughan Penrose	Jason Sumner	Peter Duncan	Dale Fleming	Davin Charleston

PAST WINNERS

		THE THOMPSON PERPETUAL SHEILD MOST IMPROVED	THE JOHN BLACK SHIELD BEST CLUBMAN	THE WES PUMP MEMORIAL SHIELD BEST & FAIREST
1985	1986	A Crawford	C McDonald	
1986	1987	D Nabulsi	J Cartwright	Award not established
1987	1988	P Kuipers	J Black	and presented
1988	1989	R Haley	J McGrath	until after Wes's passing
1989	1990	D Saunders	C McDonald/C Locke	in February 1993
1990	1991	B Turnbull	P Duncan	
1991	1992	K Wells	D Cooper	
1992	1993	B Stray	Ken Wells	
1993	1994	D Cooper	B Miller	
1994	1995	M Hendricks	N Musgrove	K Wells
1995	1996	B Foster	A.J Carroll	B Miller
1996	1997	J Wilksch	N Foenander	K Wells
1997	1998	A McDonald	N Musgrove/M Winterburn	K Wells
1998	1999	T Cooper	R Burgess	Ron Haley
1999	2000	C Wells	T Miller	Ben Richardson
2000	2001	P Morris	A England	Ray Burgess
2001	2002	T Derham	C Foulkes	Brad Foster
2002	2003	R Hare	C Foulkes	T Thiessling
2003	2004	L Bence	M Larkin	M Larkin
2004	2005	M Bloomfield	T Thiessling	P Ingwerson
2005	2006	N Scammell	A Wilhelm/T Derham	D Charleston
2006	2007	M Wilksch	T Miller	D Charleston
2007	2008	T Eastburn	G Musgrove	R Hare/J Motta
2008	2009	S Somlai	P Morris	M Bloomfield
2009	2010	J Cochrane	J Derham	D Charleston
2010	2011	R Foulkes	T Derham/H Benson	D Charleston
2011	2012	J Cochrane	M Bloomfield	S Grazotis
2012	2013	B Chapman/C Sloyan	M Wilksch	D Nichols
2013	2014	V Penrose	P Duncan	R Webber
2014	2015	D Lade	CM McDonald/R Webber	R Hare
2015	2016	CM McDonald	D Nichols/N Lade	S Morgan
2016	2017	D Wilson	CM McDonald/D Nichols	Ben Julin
2017	2018	N Harrup	CM McDonald/T Miller	D Wilson
2018	2019	H Cooper	M Chapman	T Panyangara
2019	2020	S Gissara	N Penrose	T Hagley
2020	2021	M Carstein	F Gissara	T Panyangara

AWARDS

WES PUMP MEMORIAL SHIELD Tinshe Panyangara

BEST & FAIREST

JOHN BLACK PERPETUAL SHIELD Frank Gissara

BEST CLUBMAN

THOMPSON PERPETUAL SHIELD Matthew Carstein

MOST IMPROVED

COACHES AWARD Harry Cooper

ROB CLOUGH PERPETUAL SHIELD Callum Stewart

A GRADE AND CLUB CHAMPION

Brett Carroll Memorial Shield Jason Motta

B GRADE CHAMPION

CHRIS "LUCKY" FOULKES PERPETUAL SHIELD Luke Wilson

C GRADE CHAMPION

THE AXE AWARD Luke Wilson

THE MOST 6S FOR THE SEASON

THE DUCK AWARD

Dylan Keyhoe

Lada Bladdana

The Most Ducks for the season Jack Blythman

THE BUCKET AWARD

Ben Julin

THE MOST DROPPED CATCHES FOR THE SEASON

CLUB MILESTONES

250 GAMES	David Cooper	
200 GAMES	Jason Motta	
150 GAMES	Jamie Cochrane Vaughan Penrose	Matthew Payne
100 GAMES	Steve Webley	
50 GAMES	Josh Keyhoe Tinashe Panyangara	Callum Stewart

LEAGUE AWARDS AND REPRESENTITIVE PLAYERS

A GRADE 1 DAY TEAM OF THE YEAR Josh Keyhoe (OPENING BAT)

Tinashe Panyangara (ALL ROUNDER)

A GRADE 1&2 DAY TEAM OF THE YEAR Josh Keyhoe (OPENING BAT)

Jamie Cochrane (OPENING BAT)

Ben Julin (Batsman)

Dylan Keyhoe (WICKETKEEPER)

Tinashe Panyangara (BOWLER)

Callum Stewart (BOWLER)

LVDCL LEAGUE AWARDS

Under 12 Bating Average Brody Stevenson

Under 12 Bating Aggregate Brody Stevenson

A grade bowling average Tinashe Panyangara

Premier C Grade Batting Average Luke Wilson

Premier C Grade Batting Aggregate Luke Wilson

Premier C Grade Bowling Average Luke Wilson

Premier C Grade Champion Player Luke Wilson

LVDCL U13 DEVELOPMENT SQUAD Brody Stevenson (Captain)

James Guy

Jonathan Cullen

Lachlan Pass

PETER SIDDLE SQUAD Sam Gissara

Harry Cooper

LVDCL U14 WOMENS GCL SIDE Leila Hare (Vice Captain)

LVDCL U17 WOMENS GCL SIDE Leila Hare

"A" GRADE

Captain Vice Captain

Ben Julin Joshue Keyhoe

Batting Highlights

Josh Keyhoe (126) and Tyler Brown (104) both made 1 Century Josh Keyhoe, Callum Stewart and Tinashe Panyangara all made 4 half centuries Ben Julin made 3 half centuries Jamie Cochrane made 2 half centuries Nathan Harrup made 1 half century

Batsman	Games	Inns	N.O	Runs	Average	Highest	Catches	Runouts (as/un)
Joshua Keyhoe	13	15	1	555	39.64	128	10	-/-
Tinashe Panyangara	10	10	1	393	43.67	85	0	-/1
Callum Stewart	14	15	1	385	27.50	72*	6	1/-
Jamie Cochrane	15	16	1	377	25.13	92	6	-/-
Ben Julin	14	16	1	327	21.80	69	4	3/-
Tyler Brown	14	15	1	257	18.36	104	8	-/1
Nathan Harrup	14	14	2	236	19.67	77*	5	1/-
Dylan Keyhoe	15	16	2	177	12.64	40*	23/4	2/-
Jack Blythman	14	13	2	65	5.91	18*	3	1/-
Sam Gissara	15	14	2	59	4.92	9	3	-/-
Davin Charleston	2	3	1	47	23.50	24*	0	-/-
Harry Cooper	13	12	7	18	3.60	7*	5	-/-
Josh Moore	3	3	0	14	4.67	10	0	-/-
Darren Brain	4	4	2	13	6.50	7*	0	-/-
Jordan Pickersgill	3	3	0	8	2.67	6	1	-/-
Declan Wilson	1	1	0	2	2.00	2	0	-/-
Jason Motta	1	1	0	0	0.00	0	0	-/-
Vaughan Penrose	1	1	0	0	0.00	0	0	-/-
Brad Foster	1	1	1	0	N/A	0*	0	-/-
Ben Hagley	1	D		N	В		0	-/-

Bowling Highlights

Callum Stewart took 10 wickets in a Match (5/30 & 5/25)

Callum Stewart (7/21) and Tinashe Panyangara (7/42) took 7 wickets in an innings

Callum Stewart took 5 wickets in an innings twice

Tinashe Panyangara took 5 wickets in an innings once

Bowler	Overs	Maidens	Wickets	Runs	Average	S/Rate	RPO	Best
Callum Stewart	165.4	59	33	347	10.52	30.1	2.1	7/21
Tinashe Panyangara	106.4	27	31	296	9.55	20.6	2.8	7/42
Ben Julin	104.2	21	15	293	19.53	41.7	2.8	4/26
Sam Gissara	47	10	14	197	14.07	20.1	4.2	4/13
Jack Blythman	74	11	14	251	17.93	31.7	3.4	3/16
Harry Cooper	50.3	4	13	172	13.23	23.2	3.4	3/6
Tyler Brown	37.4	5	7	159	22.71	32.1	4.3	3/24
Jordan Pickersgill	8	0	3	42	14.00	16.0	5.3	2/9
Joshua Keyhoe	2	0	2	13	6.50	6.0	6.5	1/0
Ben Hagley	2.1	0	1	10	10.00	12.6	4.8	1/10
Brad Foster	5	3	1	11	11.00	30.0	2.2	1/11
Darren Brain	19.5	1	0	62	N/A	N/A	3.2	0/2
Vaughan Penrose	6.1	0	0	29	N/A	N/A	4.8	0/29
Jamie Cochrane	5	0	0	15	N/A	N/A	3.0	0/3
Josh Moore	5	1	0	224	N/A	N/A	4.4	0/22

"A"GRADE SEASON PARTNERSHIPS

Wicket	Batsmen		Score	Opponent	Rnd
1st	Jamie Cochrane	Joshua Keyhoe	138	Jeeralang-Boolara	15
2nd	Jamie Cochrane	Tinashe Panyangara	139	Moe	10
3rd	Joshua Keyhoe	Nathan Harrup	75	Moe	GF
4th	Callum Stewart	Tinashe Panyangara	44	Trafalgar	11
5th	Tyler Brown	Tinashe Panyangara	151	Jeeralang-Boolara	SF
6th	Dylan Keyhoe	Davin Charleston	56	Jeeralang-Boolara	15
7th	Nathan Harrup	Callum Stewart	74	Moe	GF
8th	Tyler Brown	Sam Gissara	32	Trafalgar	11
9th	Tyler Brown	Jack Blythman	25	Jeeralang-Boolara	SF
10th	Harry Cooper	Jack Blythman	28	Mirboo North	9

BEST ALL TIME PARTNERSHIPS

Wicket	Bats	men	Score	Season	Opponent
1st	J COCHRANE	J КЕҮНОЕ	138	2020/21	JEERALANG-BOOLARA
2nd	R CLOUGH	A McMAHON	182	1991/92	JEERALANG
3rd	K WELLS	B TURNBULL	172	1994/95	GORMANDALE
4th	B JULIN	T DERHAM	163*	2016/17	TRARALGON WEST
5th	R CLOUGH	P BLACK	225	1989/90	GLENGARRY
6th	T DERHAM	T THEISSLING	100	2003/04	CHURCHILL
7th	T DERHAM	B FOSTER	83	2002/03	TOONGABBIE
7th	A McDONALD	S GRAZOTIS	83	2011/12	GLENGARRY
8th	J BLACK	K WELLS	134	1995/96	JEERALANG
9th	N TURNBULL	R NOBLE	79	1994/95	ROVERS
10th	J BLACK	R HALEY	85*	1988/89	TOONGABBIE

"A" GRADE STATISTICS

Highest Team Score	372	vs Jeeralang-Boolara	2020/21
Lowest Team Score	19	vs MTYR	2015/16
Most Wickets in a Season	38	Kristan Wells	1997/98
	38	Stephen Morgan	2015/16
Best Bowling Figures	8/29	Callum Stewart vs Centrals	2017/18
Most Runs In a Season	583	Ben Richardson	2002/03
Highest Score in an Innings	163	Geoff Pearce vs Rovers	1990/91

"A" GRADE

LEADING RUN MAKERS, WICKET TAKERS & GAMES PLAYED

	Games		Runs		Wkts
Brad Foster	194	Rob Clough	4479	Brad Foster	260
Tim Derham	177	Ben Richardson	3668	Laurie Marks	155
Rob Clough	164	Davin Charleston	2985	Aaron McDonald	133
Ben Richardson	144	Kristan Wells	2870	Michael Bloomfield	132
Jamie Cochrane	114	Tim Derham	2399	Davin Charleston	132
Kristan Wells	110	Ben Julin	2044	Kristan Wells	124
Michael Bloomfield	108	Theo Theissling	1856	Callum Stewart	120
Theo Theissling	98	Rory Hare	1833	Tinshe Panyangara	120
Blair Turnbull	90	Brad Foster 5	1817	Nick Scammell	119

"A" GRADE PAST WINNERS

YEAR	BATTING R AVERAGE AGGREGATE		BOWLING AVERAGE	AGGREGATE	GRADE CHAMPION
4007/05					
1985/86					
1986/87	D CLOUCH	D CLOUCH	DHADE	DALLEN	
1987/88	R CLOUGH	R CLOUGH	R HARE	R ALLEN	MMOORE
1988/89	R CLOUGH	R CLOUGH	M MOORE	M MOORE	M MOORE
1989/90	T HUNTER	R CLOUGH	P KUIPERS	P KUIPERS	R CLOUGH
1990/91	G PEARCE	R CLOUGH	M MOORE	L MARKS	R CLOUGH
1991/92	R CLOUGH	R CLOUGH	E FLEMING	L MARKS	L MARKS
1992/93	B TURNBULL	B TURNBULL	L MARKS	L MARKS	L MARKS
1993/94	K WELLS	P KUIPERS	L MARKS	L MARKS	A McMAHON
1994/95	K WELLS	K WELLS	K WELLS	A McMAHON	K WELLS
1995/96	K WELLS	K WELLS	K WELLS	D SAUNDERS	K WELLS
1996/97	R CLOUGH	K WELLS	C SCAMMELL	K WELLS	K WELLS
1997/98	S LYNCH	S LYNCH	C SCAMMELL	K WELLS	K WELLS
1998/99	R CLOUGH	K WELLS	K WELLS	K WELLS	K WELLS
99/2000	T THEISSLING	R CLOUGH	B FOSTER	B LANGMAID	R CLOUGH
2000/01	B RICHARDSON	B RICHARDSON	B LANGMAID	B LANGMAID	B FOSTER
2001/02	R CLOUGH	R CLOUGH	B FOSTER	M LARKIN	M LARKIN
2002/03	B RICHARDSON	B RICHARDSON	A ENGLAND	A ENGLAND/M LARKIN	B RICHARDSON
2003/04	T THEISSLING	T THEISSLING	M LARKIN	M LARKIN	M LARKIN
2004/05	P INGWERSEN	P INGWERSEN	B FOSTER	B FOSTER	P INGWERSEN
2005/06	D CHARLESTON	B RICHARDSON	A FAHY	D CHARLESTON	D CHARLESTON
2006/07	D CHARLESTON	D CHARLESTON	D CHARLSTON	N SCAMMELL	D CHARLESTON
2007/08	P VIETCH	A McDONALD	N SCAMMELL	N SCAMMELL	A McDONALD
2008/09	B RICHARDSON	B RICHARDSON	S MESARIC	S MESARIC	S MESARIC
2009/10	R HARE	R HARE	RMRZYGLOSKI	D CHARLESTON	D CHARLESTON
2010/11	M CULL	M CULL	D CHARLESTON	D CHARLESTON	D CHARLESTON
2011/12	J MARSHALL	J MARSHALL	B FOSTER	S GRAZOTIS	S GRAZOTIS
2012/13	D NICHOLS	D NICHOLS	B FOSTER	B FOSTER	D NICHOLS
2013/14	R WEBBER	R WEBBER	C SLOYAN	C SLOYAN	R WEBBER
2014/15	R HARE	R HARE	R HARE	R HARE	R HARE
2015/16	B JULIN	B JULIN	C STEWART	S MORGAN	C STEWART
2016/17	B JULIN	B JULIN	S MORGAN	S MORGAN	B JULIN
2017/18	R HARE	B JULIN	C STEWART	B JULIN	B JULIN
2018/19	T PANYANGARA	T PANYANGARA	T PANYANGARA	T PANYANGARA	T PANYANGARA
2019/20	B JULIN	B JULIN	C STEWART	T PANYANGARA	C STEWART
2020/21	T PANYANGARA	Ј КЕҮНОЕ	T PANYANGARA	C STEWART	C STEWART

"B" GRADE

Captain **Declan Wilson**

Vice Captain Shane Mustoe

BATTING

Batting Highlights

Brad Foster made 2 half centuries

Declan Wilson, Jason Motta, Marty Anthofer and Ben Julin all made 1 half century

Batsman	Games	Inns	N.O	Runs	Average	Highest Score	Catches	Runouts (as/un)
Jason Motta	15	15	2	350	26.92	62	7	-/-
Marty Anthofer	15	15	1	264	18.86	55	4	-/-
Declan Wilson	9	9	0	210	23.33	96	0	-/-
Tom Hagley	12	12	0	165	13.75	46	8	-/-
Brad Foster	6	6	2	150	37.50	51*	2	-/-
Shane Mustoe	10	10	1	142	15.78	32	3	-/-
Luke Bence	7	7	2	119	23.80	35	1	1/-
Derek Hepburn	15	15	3	116	9.67	21	17/4	1/-
Vaughan Penrose	5	3	0	61	20.33	40	4	-/-
Josh Moore	5	4	0	59	14.75	22	0	-/-
Ben Julin	1	1	0	57	57.00	57	0	-/-
Corey Beaver	2	2	0	45	22.50	43	0	1/-
Cameron McDonald	8	7	1	35	5.83	17	1	-/-
Davin Charleston	1	1	0	34	34.00	34	1	-/-
Jordan Pickersgill	5	5	2	34	11.33	16*	3	-/-
Steve Webley	5	5	1	25	6.25	13	2	-/-
Colby Schmidt	8	7	0	24	3.43	14	5	1/-
David Cooper	3	2	1	22	22.00	19*	3	-/-
Darren Brain	9	7	2	20	4.00	13	0	-/-
Nathan Harrup	1	1	0	20	20.00	20	1	1/-
Matthew Payne	4	4	0	14	3.50	7	1	-/-
Eric Porigneaux	9	3	1	4	2.00	3*	0	-/-
Jack Blythman	1	1	0	4	4.00	4	0	-/-
Joshua Keyhoe	1	1	0	4	4.00	4	0	-/-
Paul Veitch	1	1	0	4	4.00	4	0	-/-
Jesse Selwyn	1	1	0	1	1.00	1	0	-/-
Sam Gissara	1	1	0	1	1.00	1	0	-/-
Ben Hagley	7	4	3	0	0.00	0*	1	1/1
Harry Cooper	3	1	1	0	N/A	0*	2	-/-

"B" GRADE

BOWLING

Bowling Highlights

Cameron McDonald took 6 wickets in an innings (6/18) Luke Bence took 5 wickets in an innings (5/33)

Bowler	Overs	Maidens	Wickets	Runs	Average	S/Rate	RPO	Best
Marty Anthofer Jason Motta	83 97	9 16	17 15	262 319	15.41 21.27	29.3 38.8	3.2 3.3	4/39 3/31
Luke Bence	55.4	3	14	209	14.93	23.7	3.8	5/33
Cameron McDonald	25.5	1	9	125	13.89	17.0	4.9	6/18
Brad Foster	32	10	6	73	12.17	32.0	2.3	3/24
Tom Hagley	23	3	6	86	14.33	23.0	3.7	2/17
Ben Hagley	31	7	5	127	25.40	37.2	4.1	1/4
Jack Blythman	9	2	4	33	8.25	13.5	3.7	4/33
Harry Cooper	19	3	4	63	15.75	28.5	3.3	4/21
Colby Schmidt	28.5	1	4	140	35.00	42.8	4.9	1/22
Darren Brain	59	10	4	170	42.50	88.5	2.9	1/7
Eric Porigneaux	25	0	4	174	43.50	37.5	7.0	1/10
Vaughan Penrose	22	3	3	90	30.00	44.0	4.1	1/15
Shane Mustoe	5.3	1	2	13	6.50	15.9	2.5	1/0
Ben Julin	9	1	2	43	21.50	27.0	4.8	2/43
Sam Gissara	8	1	1	29	29.00	48.0	3.6	1/29
Jordan Pickersgill	10	1	1	46	46.00	60.0	4.6	1/22
Josh Moore	8	1	1	47	47.00	48.0	5.9	1/34
Declan Wilson	4	0	0	26	N/A	N/A	6.5	0/9
Matthew Payne	3	0	0	6	N/A	N/A	2.0	0/6
Derek Hepburn	2.1	0	0	10	N/A	N/A	4.8	0/10
Jesse Selwyn	1	0	0	10	N/A	N/A	10.0	0/10

"B"GRADE SEASON PARTNERSHIPS

Wicket	Bats	smen	Score	Opponent	Rnd
1st	Declan Wilsom	Tom Hagley	72	Churchill	11
2nd	Declan Wilsom	Marty Anthofer	99	Morwell	1
3rd	Jason Motta	Marty Anthofer	64	Morwell	8
4th	Jason Motta	Tom Hagley	48	Thorpdale	3
5th	Jason Motta	Corey Beaver	64	Jeeralang-Boolara	12
6th	Brad Foster	Josh Moore	25	Mirboo North	6
7th	Cameron McDonald	Derek Hepburn	25	Moe	7
8th	Brad Foster	Darren Brain	50	Jeeralang-Boolara	12
9th	Brad Foster	Vaughan Penrose	20	Morwell	15
10th	Brad Foster	Jordan Pickersgill	17	Mirboo North	6

BEST ALL TIME PARTNERSHIPS

Wicket	Bats	men	Score	Season	Opponent
1st	D COOPER	B MILLER	164*	2001/02	CENTRALS
2nd	B CARROLL	M PAYNE	202	1996/97	GLENGARRY
3rd	R CLOUGH	A LADE	211	1986/87	GORMANDALE
4th	R CLOUGH	Ray HARE	195	1985/86	MARYVALE
5th	T FAWCETT	Ray HARE	166	1985/86	IMPERALS
6th	H VOSS	L BENCE	193	2012/13	CHURCHILL
7th	R CLOUGH	R GIBBS	140	1985/86	G/F ROVERS
8th	D WARWICK	L MILLS	107	1998/99	ROVERS
9th	B MILLER	J BLACK	123*	1994/95	CHURCHILL
10th	B MILLER	J BLACK	79	1995/96	TRARALGON WEST

"B" GRADE STATISTICS

Highest Team Score	430	vs Maryvale	1985/86
Lowest Team Score	27	vs ExStudents	2009/10
Most Wickets in a Season	38	Neale Godenzi	1985/86
		Kevin Vivian	1991/92
Best Bowling Figures	8/32	Nick Turnbull vs Traralgon West	1992/93
Most Runs In a Season	698	Paul Veitch	2016/17
Highest Score in an Innings	208*	Robert Clough vs Rovers	1985/86

"B" GRADE

LEADING RUN MAKERS, WICKET TAKERS & GAMES PLAYED

	Games		Runs		Wkts
Paul Veitch	171	Paul Veitch	3974	Luke Bence	188
Jason Motta	159	Jason Motta	2623	Jason Motta	185
Luke Bence	139	Craig McDonald	2377	Brad Foster	137
Marty Anthofer	134	Ace Wilhelm	2035	Eric Fleming	129
David Cooper	125	Brad Foster	2017	Norm Fleming	127
Ace Wilhelm	115	Eric Fleming	1995	Peter Morris	121
Craig McDonald	102	Marty Anthofer	1864	Gary Foster	111
Nigel Foenander	101	Luke Bence	1677	Andrew England	109

"B" GRADE PAST WINNERS

	BATTING		BOWI	GRADE	
YEAR	AVERAGE	AGGREGATE	AVERAGE	AGGREGATE	CHAMPION
1985/86	R CLOUGH	R CLOUGH	N GODENZI	N GODENZI	T FAWCETT
1986/87	R CLOUGH	R CLOUGH	G WILLIAMS	N GODENZI	R CLOUGH
1987/88	A LADE	A LADE	P FARMER	P FARMER	
1988/89	E FLEMING	E FLEMING	P FAIRBROTHER	E FLEMING	E FLEMING
1989/90	E FLEMING	E FLEMING	J DAVIS	E FLEMING	E FLEMING
1990/91	E FLEMING	E FLEMING	E FLEMING	E FLEMING	E FLEMING
1991/92	P VEITCH	C McDONALD	K VIVIAN	K VIVIAN	K VIVIAN
1992/93	E FLEMING	E FLEMING	N TURNBULL	B STRAY	E FLEMING
1993/94	G HUNT	G HUNT	A McDONALD	E FLEMING	E FLEMING
1994/95	B MILLER	G HUNT	N FLEMING	S WEBLEY	S WEBLEY
1995/96	B FOSTER	B FOSTER	P DUNCAN	P DUNCAN	B MILLER
1996/97	N FOENANDER	M PAYNE	N FLEMING	A ENGLAND	M PAYNE
1997/98	D WARWICK	M PAYNE	B FOSTER	N FLEMING	B FOSTER
1998/99	D WARWICK	B FOSTER	N FLEMING	B FOSTER	B FOSTER
99/2000	R CAMPBELL	R CAMPBELL	N FLEMING	P MORRIS	P MORRIS
2000/01	A WILHELM	S BURGESS	R BURGESS	R BURGESS	R BURGESS
2001/02	D COOPER	D COOPER	R BURGESS	R BURGESS / N HENRY	B MILLER
2002/03	P VEITCH	T THEISSLING	T THEISSLING	N HENRY	T THEISSLING
2003/04	R HARE	M ROSSITER	L BENCE	L BENCE	M ROSSITER
2004/05	D WARWICK	D WARWICK	P MORRIS	P MORRIS	P MORRIS
2005/06	G BROUGHTON	G BROUGHTON	P MORRIS	P MORRIS	P MORRIS
2006/07	M LARKIN	M LARKIN	P MORRIS	P MORRIS / A ENGLAND	M LARKIN
2007/08	R HARE	R HARE	B MACREADIE	B MACREADIE	R HARE
2008/09	G BROUGHTON	G BROUGHTON	T EASTBURN	T EASTBURN	B CHAPMAN
2009/10	L BENCE	L BENCE	B FOSTER	Ryan FOULKES	B FOSTER
2010/11	A WILHELM	A WILHELM	T EASTBURN	T EASTBURN	T EASTBURN
2011/12	J COCHRANE	J COCHRANE	C SLOYAN	T EASTBURN	J COCHRANE
2012/13	M ANTHOFER	M ANTHOFER	L BENCE	L BENCE	L BENCE
2013/14	J MOTTA	J MOTTA	G FOSTER	G FOSTER	J MOTTA
2014/15	P VEITCH	P VEITCH	J SCURLOCK	J SCURLOCK	A WILHELM
2015/16	P VEITCH	S WEBLEY	L BENCE	J SCURLOCK	J MOTTA
2015/10	P VEITCH	P VEITCH	J MOTTA	M CHAPMAN / L BENCE	P VEITCH
2010/17	M ANTHOFER	D WILSON	J BLYTHMAN	M CHAPMAN	D WILSON
2017/18	S WEBLEY	S WEBLEY	L BENCE	L BENCE / M ANTHOFER	M ANTHOFER
2018/19					J MOTTA
	R HARE	R HARE	J MOTTA	J MOTTA M ANTHOEER	
2020/21	J MOTTA	J MOTTA	M ANTHOFER	M ANTHOFER	J MOTTA

"C" GRADE

BATTING

Captain

Dale Fleming

Batting Highlights

Steve Webley (116) and Matthew Payne (115) both made one Century

Luke Wilson made 6 half centuries

Steve Webley made 4 half centuries

David Cooper made 2 half centuries

Matthew Payne, Paul Veitch and Ace Wilhelm all made 1 half century

Batsman	Games	Inns	N.O	Runs		Average	Highest	Catches/	Runouts
							Score	Stumpings	(as/un)
Steve Webley	9	9	2	538		76.86	116	3	-/-
Luke Wilson	13	12	2	463		46.30	92	3	-/-
David Cooper	11	11	3	317		39.63	95	4/2	-/-
Matthew Payne	11	10	0	233		23.30	115	4	1/2
Paul Veitch	10	8	0	188		23.50	51	6	-/-
Tony Harrup	9	7	3	110		27.50	31*	2	-/-
Ace Wilhelm	3	2	1	91		91.00	61*	1	1/-
Stuart Stevenson	12	8	2	74		12.33	32	5	1/-
Dale Fleming	14	9	2	71		10.14	24	1	1/-
Cameron McDonald	6	3	1	39		19.50	19*	4	-/-
Tom Hagley	2	2	2	35		N/A	27*	0	-/-
Ben Hagley	5	4	3	28		28.00	15*	2	-/-
Craig McDonald	7	4	3	16		16.00	11*	7/1	2/-
Eric Porigneaux	3	3	0	16		5.33	9	2	-/-
Jordan Pickersgill	7	2	2	15		N/A	10*	3	1/-
Colby Schmidt	1	1	0	4		4.00	4	0	-/-
Bresciano Wilson	8	2	2	2		N/A	1*	1	-/-
Brody Stevenson	2	1	0	2		2.00	2	3	-/-
Daniel Carstein	5	1	0	1		1.00	1	0	-/-
Matthew Carstein	14	1	0	0		0.00	0	2	-/-
Mark Carstein	2	1	0	0		0.00	0	0	-/-
Jesse Stevenson	4	0	Ι)	N	В	N/A	0	-/-
Michael Chapman	2	0	Ι)	N	В	N/A	2	-/-
Leigh Zammit	2	0	Ι)	N	В	N/A	1	-/-
Luke Bence	1	0	Ι)	N	В	N/A	0	-/-
Davin Charleston	1	0	Γ)	N	В	N/A	0	-/-
Jesse Selwyn	1	0	Ι)	N	В	N/A	0	-/-
Evan Pass	1	0	Γ)	N	В	N/A	0	-/-

"C" GRADE

BOWLING

Bowling Highlights

Luke Wilson took 5 wickets in an innings once (5/32)

Bowler	Overs	Maidens	Wickets	Runs	Average	S/Rate	RPO	Best
Matthew Payne	53.4	4	18	226	12.56	17.8	4.2	4/21
Luke Wilson	82	22	17	204	12.00	28.9	2.5	5/32
Matthew Carstein	96	13	15	389	25.93	38.4	4.1	4/23
Stuart Stevenson	57	7	12	239	19.92	28.5	4.2	4/20
Jordan Pickersgill	28	3	7	73	10.43	24.0	2.6	2/4
Ace Wilhelm	19	1	7	107	15.29	16.3	5.6	3/27
Ben Hagley	27.5	2	6	109	18.17	27.5	4.0	4/21
Cameron McDonald	36	4	6	140	23.33	36.0	3.9	3/41
Tony Harrup	31	1	6	149	24.83	31.0	4.8	3/29
Colby Schmidt	3.3	1	3	4	1.33	6.6	1.2	3/4
Michael Chapman	11	3	3	28	9.33	22.0	2.5	2/7
Bresciano Wilson	5.2	0	2	29	14.50	15.6	5.6	1/0
Jesse Selwyn	10	1	2	48	24.00	30.0	4.8	2/6
Eric Porigneaux	11.3	2	2	52	26.00	33.9	4.6	2/15
Brody Stevenson	3	1	1	11	11.00	18.0	3.7	1/11
Jesse Stevenson	4.2	1	1	11	11.00	25.2	2.6	1/1
Dale Fleming	3	0	1	26	26.00	18.0	8.7	1/8
David Cooper	7	1	1	38	38.00	42.0	5.4	1/17
Tom Hagley	7	3	0	5	N/A	N/A	0.7	0/1
Daniel Carstein	5	3	0	8	N/A	N/A	1.6	0/6

"C"GRADE SEASON PARTNERSHIPS

Wicket	Batsmen		Score	Opponent	Rnd
1st	Steve Webley	Matthew Payne	164	Willow Grove	14
2nd	David Cooper	Luke Wilson	111	Centrals	3
3rd	Steve Webley	Luke Wilson	115*	Willow Grove	8
4th	Paul Veitch	Luke Wilson	42	Centrals	11
5th	Ace Wilhelm	Dale Fleming	45	Mirboo North	6
6th	Ace Wilhelm	Luke Wilson	52	Trafalgar	7
7th	Ace Wilhelm	Dale Fleming	74	Trafalgar	7
8th	Stuart Stevenson	Jordan Pickersgill	12*	Willow Grove	14
9th	Tony Harrup	Cameron McDonald	20	Mirboo North	GF
10th	Tony Harrup	Ben Hagley	6*	Mirboo North	GF

BEST ALL TIME PARTNERSHIPS

Wicket	Batsmen		Score	Season		Opponent
1st	L WILSON	D COOPER	344*	2017/18	**	TRARALGON WEST
2nd	P VEITCH	D WARWICK	521*	1997/98	**	TRARALGON WEST
3rd	J MOTTA	D FLEMING	214	2012/13		GORMANDALE
4th	D CHARLESTON	T HARRUP	262*	2019/20		LATROBE
5th	G FOSTER	M MOORE	188*	1996/97		GLENGARRY
6th	R HALEY	S FLEMING	155	1997/98		GORMANDALE
7th	M HENDRICKS	M CAMERON	132	2001/02		TRARALGON WEST
8th	J DAVIS	J FARMER	135	1988/89		GLENGARRY
9th	T FLEMING	T ANDERSON	96	2003/04		EX STUDENTS
10th	G CARTWRIGHT	J FARMER	85	1986/87		CENTRALS

'C'' GRADE STATISTICS

"C" Grade Statistics			
Highest Team Score	1/523**	vs Traralgon West	1997/98
Lowest Team Score	25	vs Imperials	2014/15
Most Wickets in a Season	34	Barry Dickeson	1997/98
Best Bowling Figures	8/11	Jeff Davis vs JEERALANG	1989/90
Most Runs In a Season	821	Brett Sandy	2005/06
Highest Score in an Innings	269**	Luke Wilson vs Traralgon West	2017/18

^{**} League Record

"C" GRADE

LEADING RUN MAKERS, WICKET TAKERS & GAMES PLAYED

	Games		Runs		Wkts
Dale Fleming	147	Paul Veitch	3024	Bill Miller	125
Dave Cooper	124	Chris Foulkes	2981	Norm Fleming	119
Chris Foulkes	121	Dale Fleming	2383	Gary Foster	104
Grant Musgrove	99	Mark Hendricks	2231	Mark Hendricks	98
Mark Hendricks	93	Bill Miller	2070	Dale Fleming	84
William Miller	91	Craig McDonald	1991	Peter Duncan	83
Ben Ottery	87	David Cooper	1884	Brad Foster	81
Tom Fleming	84	Luke Wilson	1695	Lee Bastin	74

"C" GRADE PAST WINNERS

YEAR	BATTING AVERAGE	AGGREGATE	BOWLING AVERAGE	AGGREGATE	GRADE CHAMPION
1985/86	G ROSS	G ROSS	G DELBRIDGE	G ROSS	
1986/87	R FAIRBROTHER	W PUMP	D NABULSI	W PUMP	
1987/88	R FORD	R O'BRIEN	N MORRIS	R O'BRIEN	R O'BRIEN
1988/89	L CALDWELL	L CALDWELL	L CALDWELL	L CALDWELL	L CALDWELL
1989/90	N TURNBULL	W PUMP	N FLEMING	B MILLER	W PUMP
1990/91	B MILLER	B MILLER	B MILLER	B MILLER	B MILLER
1991/92	B MILLER	D GRAY	P DUNCAN	R MEALAND	P DUNCAN
1992/93	W PUMP	W PUMP	B FOSTER	B FOSTER	B MILLER
1993/94	C MALONE	C MALONE	B FOSTER	N FLEMING	C MALONE
1994/95	C WELLS	M HENDRICKS	N FLEMING	R MEALAND	M HENDRICKS
1995/96	D CANTY	D CANTY	J WILKSCH	J WILKSCH	D CANTY
1996/97	J WILKSCH	J WILKSCH	J LYNCH	J LYNCH	J WILKSCH
1997/98	P VEITCH	P VEITCH	B DICKESON	B DICKESON	P VEITCH
1998/99	R HALEY	P VEITCH	R HALEY	R HALEY	R HALEY
1999/2000	T SCHOONDERBEEK	T SCHOONDERBEEK	G FOSTER	P MOORE	P MOORE
2000/01	C FOULKES	C FOULKES	G FOSTER	G FOSTER	G MUSGROVE
2001/02	G FOSTER	C FOULKES	A ENGLAND	A ENGLAND	M HENDRICKS
2002/03	C FOULKES	C FOULKES	D SHAW	T MILLER / D SHAW	C FOULKES
2003/04	R WILHELM	C FOULKES	D SHAW	D SHAW	G MUSGROVE
2004/05	M HENDRICKS	P VEITCH	G FOSTER	G FOSTER	M HENDRICKS
2005/06	B SANDY	B SANDY	A WINTER	A WINTER	B SANDY
2006/07	D SHAW	M WILKSCH	L BASTIN	L BASTIN	A WINTER
2007/08	C McDONALD	J MOTTA	L BASTIN	L BASTIN	J MOTTA
2008/09	C McDONALD	D FLEMING	D FLEMING	D FLEMING	D FLEMING
2009/10	G McGRATH	R BENCE	D FLEMING	D FLEMING	R BENCE
2010/11	D FLEMING	D FLEMING	D FLEMING	D FLEMING	D FLEMING
2011/12	J MOTTA	J MOTTA	L BENCE	L BENCE	J BEANIE
2012/13	J MOTTA	J MOTTA	M MOORE	M MOORE	C McDONALD
2013/14	NO AWARDS PRESENTE	D NO AWARDS PRE	SENTED NO AWARI	OS PRESENTED	M BLACK
2014/15	D GUY	D GUY	D LADE	D LADE	D LADE
2015/16	C McDONALD	C McDONALD	D LADE	D LADE	C McDONALD
2016/17	L WILSON	D FLEMING	C M McDONALD	C M McDONALD	C M McDONALD
2017/18	D COOPER	L WILSON	N MILLER	N MILLER	L WILSON
2018/19	C WILKERSON	D FLEMING	L WILSON	L WILSON	L WILSON
2019/20	D CHARLESTON	T HARRUP	T HAGLEY	T HAGLEY	T HAGLEY
2020/21	S WEBLEY	S WEBLEY	L WILSON	M PAYNE	L WILSON

UNDER 14'S

Coaches Rory Hare
Manager Tom Hagley

BATTING

Batting Highlights

Brody Stevenson (53*), Jesse Stevenson (53*) and Lachlan Pass (50*) all made 1 half century

Batsman	Games	Inns	N.O	Runs	Average	Highest Score	Catches	Runouts (as/un)
Ben Hagley	12	10	8	266	133.00	47*	7	3/1
Brody Stevenson	12	10	6	164	41.00	53*	3	4/2
Jesse Stevenson	11	11	6	153	30.60	53*	1	2/0
Evan Pass	12	12	3	129	14.33	37	4	1/0
Lachlan Pass	12	9	4	123	24.60	50*	5	-/-
Daniel Carstein	11	11	5	118	N/A	27*	4	-/1
Bresciano Wilson	12	12	2	63	6.30	22*	3	1/-
James Guy	12	9	3	38	6.33	12	1	-/-
Benjamin Selwyn	12	11	3	28	3.50	14*	2	-/-
Leila Hare	12	12	2	27	2.70	8*	1	1/-

BOWLING

Bowling Highlights

James Guy took 4 wickets in an innings

Bowler	Overs	Maidens	Wickets	Runs	Average	S/Rate	RPO	Best
James Guy	33	3	13	96	7.38	15.2	2.91	4/14
Lachlan Pass	27	4	11	109	9.91	14.7	4.04	3/7
Evan Pass	28	4	10	100	10.00	16.8	3.57	2/8
Bresciano Wilson	29.4	3	9	94	10.44	19.6	3.20	2/9
Leila Hare	30.4	3	6	119	19.83	30.4	3.91	2/2
Daniel Carstein	24	4	5	76	15.20	28.8	3.17	1/1
Brody Stevenson	24.4	4	4	79	19.75	36.6	3.24	1/3
Ben Hagley	33.2	4	4	86	21.50	49.8	2.59	3/1
Benjamin Selwyn	30	2	3	122	40.67	60.0	4.07	1/8
Jesse Stevenson	24	0	2	91	45.50	72.0	3.79	1/2

UNDER 12 PREMIERS!!!

Coaches John Lamborne
Team Manager Jason Pass

BATTING

Batting Highlights

Brody Stevenson scored one half century (58*)

Batsman	Games	Inns	N.O	Runs	S Average	Highest Score	Catches	Runouts (as/un)
Brody Stevenson	10	10	10	315	N/A	58*	5	3/3
Lachlan Pass	10	10	5	161	32.20	38*	5	2/1
Jonathan Cullen	10	10	8	107	53.50	27*	0	-/-
James Guy	10	10	6	106	26.50	21*	2	-/2
Lucas Nicholls	10	10	7	100	33.33	22*	1	1/1
Jacob Cullen	10	10	6	44	11.00	8	0	-/-
Declan Kamphius	9	9	6	31	10.33	7*	1	-/1
Milee Hayes	9	8	7	18	18.00	6*	0	-/-
Roy Riseley	9	8	2	7	1.17	2*	0	-/-
Leila Hare	1	1	0	0	0.00	0	0	-/-

			В	OW	LING				
Bowler	Overs	Maidens	Wicke	ts	Runs	Average	S/Rate	RPO	Best
James Guy	27	6	13	# #	61	4.69	12.5	2.26	3/6
Lachlan Pass	21	2	8	9 9	60	7.50	16.1	2.80	3/2
Brody Stevenson	23	4	7	6 6	43	6.14	19.7	1.87	3/2
Jacob Cullen	21	3	5	6 6	63	12.60	25.3	2.99	3/8
Jonathan Cullen	26	3	5	5 5	75	15.00	31.2	2.88	2/1
Declan Kamphius	18	0	3	5 5	75	25.00	36.0	4.17	1/6
Lucas Nicholls	21	1	3	3 3	87	29.00	42.0	4.14	2/14
Milee Hayes	15	0	1	3 3	73	73.00	90.0	4.87	1/8
Leila Hare	2	1	0	3 3	4	N/A	N/A	2.00	0/4
Roy Riseley	18	0	0	2 2	85	N/A	N/A	4.72	0/7

UNDER 10'S

Coaches Ben Ottery
Team Manager Erin Risely



Callignee and Traralgon Cricket Club would like to thanks Ben Ottery, Erin Risely and all other parents who have been involved with the under 10s program for the 2020/2021 season. With the increase in numbers this year, it looks to have been an enjoyable season.

A very big thankyou to DNB cricket, for donating 13 little junior DNB cricket bats, that were presented to the kids at the presentation night.

All of CATS CC look forward to seeing the kids use these in future years to come, as they develope their cricket skills further.

Thankyou to Harry Wilhelm, Thomas Wilhelm, Max Ottery, Tom Ottery, Henry Riseley, Murray Riseley, Cody Hare, James Tomholt, Cooper Jenkins, Ethan Pritchard, Liam Pass, Jacob Kamphius and Liam Bald for their participation.

JUNIOR ACKNOWLEDGEMENTS

Calignee and Traralgon South Cricket Club would like to thank everyone who has been involved with and participated in the very successful junior program during a trying year with all the restrictions that were in place. Programs like this are not

possible without the time and effort put in by the club members, coaches, parents and the children that participate. CATS CC are very proud of the large Junior program it is able to run, considering the small town it comes from and are thankful to all the families that travel to be a part of its cricketing community. CATS CC would like to congratulate all 3 Junior sides on their success for the season. They would also like to congratulate the Under 14 team on making the grand final. Unfortunately you were unable to get the job done on the day, but the club is still proud of you all nonetheless. Good luck next year.

CATS CC are delighted to announce that its Under 12's side went back to back as premiership winners. An absolute nail biting finish to watch, this makes them the 7th premiership side at the club. Congratulations to all those who participated in this side for the season.


Good luck to everyone for the year to come and we look forward to seeing you for the

Livere 10 Decrees Con

2021/2022 cricketing season.



THE "AXE" AWARD




Luke Wilson 13

Matthew Payne	11	Jason Motta	3
Tinashe Panyangara	10	Tom Hagley	3
Josh Keyhoe	9	Dylan Keyhoe	2
Steve Webley	9	Corey Beaver	2
Callum Stewart	8	Paul Veitch	2
Marty Anthofer	6	Ace Wilhelm	2
Ben Julin	5	Davin Charleston	1
Declan Wilson	5	Brad Foster	1
Shane Mustoe	5	Dale Fleming	1
Jamie Cochrane	3		

THE



AWARD



Dylan Keyhoe Jack Blythman

4

Nathan Harrup	3	Steve Webley	
Darren Brain	3	Joshua Keyhoe	
Ben Julin	2	Tinashe Panyangara	
Jamie Cochrane	2	Callum Stewart	
Jason Motta	2	Shane Mustoe	
Tyler Brown	2	Luke Bence	
Matthew Payne	2	Derek Hepburn	
Tom Hagley	2	Vaughan Penrose	
Stuart Stevenson	2	Ben Hagley	
Cameron McDonald	2	Eric Porigneaux	
Dale Fleming	2	Craig McDonald	
Sam Gissara	2	Mark Carstein	
Colby Schmidt	2	Matthew Carstein	
Harry Cooper	2		

WES PUMP MEMORIAL SHIELD



CLUB BEST & FAIREST AWARD 2020 WINNER 2021 TINASHE PANYANGARA 21.47 VOTES

	A	В	C	TOTAL
Tinashe Panyangara	23 (21.47)			21.47
Jason Motta		21 (13.60)		19.60
Callum Stewart	19 (17.73)	,		17.73
Luke Wilson			16	16.00
Steve Webley			13	13.00
Matt Payne			12	12.00
Tom Hagley		10 (9.33)	2	11.33
Marty Anthofer		12 (11.20)		11.20
Ben Julin	8 (7.74)	3 (2.80)		10.27
Brad Foster	2 (1.87)	9 (8.40)		10.27
Josh Keyhoe	9 (8.40)			8.40
Tyler Brown	9 (8.40)			8.40
David Cooper			8	8.00
Cameron McDonald		3 (2.80)	5	7.80
Jamie Cochrane	8 (7.74)			7.47
Luke Bence		7 (6.53)		6.53
Ace Wilhelm			6	6.00
Jack Blythman	4 (3.73)	2 (1.87)		5.60
Matt Carstein			5	5.00
Jordan Pickersgill	1 (0.93)		4	4.93
Declan Wilson		5 (4.67)		4.67
Paul Veitch			4	4.00
Colby Schmidt		2 (1.87)	2	3.87
Derek Hepburn		4 (3.73)		3.73
Sam Gissara	4 (3.73)			3.73
Stuart Stevenson			3	3.00
Shane Mustoe		3 (2.80)		2.80
Tony Harrup			2	2.00
Davin Charleston		2 (1.87)		1.87
Harry Cooper	1 (0.93)	1 (0.93)		1.87
Josh Moore		2 (1.87)		1.87
Nathan Harrup	2 (1.87)			1.87
Vaughan Penrose		2 (1.87)		1.87
Ben Hagley			1	1.00
Jesse Selwyn			1	1.00
Corey Beaver		1 (0.93)		0.93
Darren Brain		1 (0.93)		0.93

CHAMPIONS

Club & "A"Grade Champion

"B" Grade Champion "C" Grade Champion

Rob Clough Perpetual Shield

Brett Carroll Memorial Shield

Chris"Lucky"Foulkes Perpetual Shield

CALLUM STEWART	1015	JASON MOTTA	620 L	UKE WILSON	723
Tinashe Panyangara	843	Marty Anthofer	534	Steve Webley	588
Josh Keyhoe	675	Luke Bence	339	Matthew Payne	563
Ben Julin	607	Derek Hepburn	336	David Cooper	387
Tyler Brown	537	Tom Hagley	305	Stuart Stevenson	314
Dylan Keyhoe	467	Brad Foster	250	Paul Veitch	258
Jamie Cochrane	437	Declan Wilson	210	Ace Wilhelm	231
Nathan Harrup	296	Shane Mustoe	202	Matthew Carstein	230
Jack Blythman	295	Vaughan Penrose	151	Tony Harrup	190
Sam Gissara	279	Cameron McDonald	145	Cameron McDonald	149
Harry Cooper	218	Colby Schmidt	124	Jordan Pickersgill	125
Jordan Pickersgill	48	Darren Brain	80	Ben Hagley	118
Davin Charleston	47	Ben Hagley	80	Craig McDonald	116
Colby Schmidt	20	Josh Moore	79	Dale Fleming	101
Josh Moore	14	Ben Julin	77	Michael Chapman	60
Darren Brain	13	Jordan Pickersgill	74	Eric Porigneaux	56
Brad Foster	10	Jack Blythman	64	Colby Schmidt	54
Ben Hagley	10	Harry Cooper	60	Bresciano Wilson	42
Declan Wilson	2	Corey Beaver	55	Brody Stevenson	42
Vaughan Penrose	0	David Cooper	52	Jesse Selwyn	40
Jason Motta	0	Steve Webley	45	Tom Hagley	35
		Davin Charleston	44	Jesse Stevenson	20
		Eric Porigneaux	44	Leigh Zammit	10
		Nathan Harrup	40	Daniel Carstein	1
		Matthew Payne	24	Mark Carstein	0
		Sam Gissara	11	Luke Bence	0
		Joshua Keyhoe	4	Davin Charleston	0
		Paul Veitch	4		
		Jesse Selwyn	1		

CLUB BOWLING ACHIEVMENTS

Hatricks

A McMahon, D Saunders, P Duncan, R Mealand (Double), D Fleming, S Morgan, L Bence & **T Panyangara**

6 Wickets or more In An Innings

	A GRADE	V V TOTE		B GRADE		150	C GRADE	
	II GIVIDE			D GIMEL	•		COMIDE	
1988/89	M MOORE	6/36	1960/61	G GRIST *	* 10/25	1985/86	R GIBBS	6/48
1990/91	L MARKS	6/65	*****	K SILVESTER	6/11	1985/86	G ROSS	8/41
1991/92	E FLEMING	6/21	*****	T LAMBOURNI	E 6/48	1986/87	D NABULSI	7/27
1991/92	L MARKS	6/41	*****	B BISHOP	6/24	1989/90	J DAVIS	8/11
1993/94	A McMAHON	6/41	*****	G McDONALD	6/7	1990/91	B MILLER	6/10
1994/95	N TURNBULL	6/77	*****	G McDONALD	7/37	1992/93	B MILLER	6/33
1998/99	K WELLS	6/51	*****	G McDONALD	6/31	1994/95	P DUNCAN	6/14
1998/99	A McDONALD	6/32	*****	G McDONALD	6/58	1995/96	D CANTY	6/27
2002/03	A ENGLAND	7/24	*****	B BISHOP	7/28	1995/96	M HENDRICKS	6/22
2004/05	B FOSTER	6/25	*****	A LADE	6/9	1995/96	J WILKSCH	7/25
2005/06	E FAHY	7/23	*****	B BISHOP	6/23	1996/97	J LYNCH	6/31
2005/06	E FAHY	7/90	*****	B BISHOP	6/13	1999/2000	P MOORE	6/32
2006/07	D CHARLESTON	6/42	*****	B BISHOP	6/14	2001/02	A ENGLAND	6/26
2009/10	R MRZYGLOWSKI	6/25	*****	C PERKINS	6/22	2002/03	T MILLER	6/36
2009/10	R MRZYGLOWSKI	6/84	*****	T LAMBOURNI	E 7/8	2002/03	W RADFORD	6/27
2011/12	S GRAZOTIS	6/34	1985/86	N GODENZI	6/83	2005/06	D SHAW	6/32
2015/16	S MORGAN	6/34	1986/87	N GODENZI	6/27	2007/08	J WILKSCH	6/20
2015/16	S MORGAN	7/53	1986/87	N GODENZI	6/35	2010/11	B OTTERY	6/23
2016/17	S MORGAN	6/49	1988/89	E FLEMING	6/38	2010/11	D FLEMING	6/26
2016/17	S MORGAN	8/78	1990/91	E FLEMING	6/62	2011/12	L BENCE	7/40
2017/18	C STEWART	6/19	1990/91	E FLEMING	6/36	2018/19	L WILSON	8/17
2017/18	C STEWART	8/29	1991/92	K VIVIAN	6/51			
2020/21	T PANYANGARA	7/42	1991/92	D SAUNDERS	6/42			
2020/21	C STEWART	7/21	1991/92	K VIVIAN	7/31		Womens	
			1991/92	K VIVIAN	6/39	2017/18	E WALSER	6/23
			1992/93	N TURNBULL	8/32			
			1992/93	B STRAY	6/56			
			1994/95	N FLEMING	6/12			
			1995/96	R NOBLE	6/21			
			1996/97	A ENGLAND	6/54			
			1996/97	N FOENANDER	6/7			
			1998/99	B FOSTER	6/42	*_* D	enotes League Record	
			2003/04	P MORRIS	6/82	р	enotes League Record	
			2006/07	A ENGLAND	7/21			
			2007/08	B MACREADIE	7/69			
			2012/13	A. WILHELM	6/26			
			2012/13	G.FOSTER	7/25			
			2020/21	CM MCDONAL	L D 6/18			
			ale ale ale ale	shale To	. 1 . 6			

the 1985

***** Denotes Achievement before

CLUB CENTURIONS

A Grade			B Grade					
1987/88	R. CLOUGH	140	1934/35	C. HIBBENS	102	1992/93	C. McDONALD	130
1987/88	D. CLINCH	112	1964/65	K. HARRUP	102	1992/93	E. FLEMING	108
1989/90	T. HUNTER	107	1972/73	J. BLACK	117*	1993/94	N. TURNBULL	100*
1989/90	R. CLOUGH	147	1973/74	A. PUMP	113*	1993/94	G. HUNT	113*
1990/91	R. CLOUGH	108	1973/74	A. SYMONS	112	1994/95	D. WARWICK	105
1990/91	G. PEARCE	163	1974/75	P. BLACK	101*	1996/97	M. PAYNE	154
1991/92	R. CLOUGH	102	1976/77	G. McDONALD	107*	1997/98	N.TURNBULL	113*
1991/92	R. CLOUGH	112	1985/86	R. CLOUGH	186	99/2000	B. HUSSON	100*
1992/93	B. TURNBULL	114	1985/86	T. FAWCETT	106	2003/04	C WELLS	116
1993/94	P. KUIPERS	118	1985/86	Ray. HARE	111	2003/04	R CLOUGH	100
1993/94	A. McMAHON	114*	1985/86	R. CLOUGH	208*	2005/06	G BROUGHTON	135*
1994/95	K. WELLS	144	1986/87	R. CLOUGH	127	2005/06	G BROUGHTON	137*
1995/96	K. WELLS	110	1986/87	R. CLOUGH	152	2006/07	M LARKIN	183
1995/96	K. WELLS	108	1986/87	A. LADE	104*	2006/07	M MURPHY	181*
1996/97	K. WELLS	118	1986/87	T. FAWCETT	101*	2006/07	M LARKIN	109*
1996/97	R. CLOUGH	111	1987/88	D. CONNELLY	108	2007/08	Rory HARE	105
99/2000	R. CLOUGH	108	1987/88	Ray. HARE	106	2012/13	H VOSS	129*
2000/01	B RICHARDSON	109	1988/89	E. FLEMING	102	2012/13	M.ANTHOFER	103
2006/07	D CHARLESTON	132*	1988/89	C. McDONALD	104	2012/13	J MASHALL	104*
2006/07	D CHARLESTON	105*	1989/90	Ray. HARE	108	2014/15	P.VEITCH	128
2013/14	R WEBBER	105*	1990/91	S. RUSSELL	128*	2015/16	P.VEITCH	107
2014/15	R HARE	113	1991/92	P. VEITCH	171	2017/18	S SBAGLIA	107*
2016/17	B JULIN	122*	1991/92	G. HUNT	101			
2018/19	T PANYANGARA	115						
2020/21	Ј КЕҮНОЕ	128				** DENOTES	S LEAGUE RECORD	
2020/21	T BROWN	104						
2020/21 C Grade	T BROWN	104	2000/01	C FOULKES	122*	2011/12	J MOTTA	102
	T BROWN S. RUSSELL	104 128*	2000/01 2001/02	C FOULKES G FRICKER	122* 135	2011/12 2012/13	J MOTTA J MOTTA	102 159
C Grade								159 125
C Grade 1986/87 1986/87 1986/87	S. RUSSELL W. PUMP R. FORD	128* 126 120	2001/02 2001/02 2001/02	G FRICKER D.WARWICK G EVANS	135 128* 101*	2012/13 2017/18 2017/18	J MOTTA C BEAVER L WILSON	159
<u>C Grade</u> 1986/87 1986/87 1986/87	S. RUSSELL W. PUMP	128* 126	2001/02 2001/02	G FRICKER D.WARWICK	135 128*	2012/13 2017/18 2017/18 2018/19	J MOTTA C BEAVER	159 125
C Grade 1986/87 1986/87 1986/87 1986/87 1987/88	S. RUSSELL W. PUMP R. FORD T. BURNS R. O'BRYAN	128* 126 120 100 116	2001/02 2001/02 2001/02 2002/03 2003/04	G FRICKER D.WARWICK G EVANS M BLACK C FOULKES	135 128* 101* 117* 118	2012/13 2017/18 2017/18 2018/19 2018/19	J MOTTA C BEAVER L WILSON D FLEMING C WILKERSON	159 125 269* ** 112 104*
<u>C Grade</u> 1986/87 1986/87 1986/87 1986/87 1987/88 1990/91	S. RUSSELL W. PUMP R. FORD T. BURNS R. O'BRYAN B. MILLER	128* 126 120 100 116 110	2001/02 2001/02 2001/02 2002/03	G FRICKER D.WARWICK G EVANS M BLACK C FOULKES C FOULKES	135 128* 101* 117* 118 114	2012/13 2017/18 2017/18 2018/19 2018/19 2019/20	J MOTTA C BEAVER L WILSON D FLEMING C WILKERSON T HARRUP	159 125 269* ** 112 104* 148
C Grade 1986/87 1986/87 1986/87 1986/87 1987/88 1990/91 1991/92	S. RUSSELL W. PUMP R. FORD T. BURNS R. O'BRYAN B. MILLER W. PUMP	128* 126 120 100 116 110 137	2001/02 2001/02 2001/02 2002/03 2003/04 2003/04 2003/04	G FRICKER D.WARWICK G EVANS M BLACK C FOULKES C FOULKES G MUSGROVE	135 128* 101* 117* 118 114 119	2012/13 2017/18 2017/18 2018/19 2018/19 2019/20 2019/20	J MOTTA C BEAVER L WILSON D FLEMING C WILKERSON T HARRUP T HAGLEY	159 125 269* ** 112 104* 148 118
C Grade 1986/87 1986/87 1986/87 1987/88 1990/91 1991/92	S. RUSSELL W. PUMP R. FORD T. BURNS R. O'BRYAN B. MILLER W. PUMP G. HUNT	128* 126 120 100 116 110 137 122	2001/02 2001/02 2001/02 2002/03 2003/04 2003/04 2003/04 2003/04	G FRICKER D.WARWICK G EVANS M BLACK C FOULKES C FOULKES G MUSGROVE R WILHELM	135 128* 101* 117* 118 114 119 121*	2012/13 2017/18 2017/18 2018/19 2018/19 2019/20 2019/20 2019/20	J MOTTA C BEAVER L WILSON D FLEMING C WILKERSON T HARRUP T HAGLEY D CHARLESTON	159 125 269* ** 112 104* 148 118 104*
C Grade 1986/87 1986/87 1986/87 1986/87 1987/88 1990/91 1991/92 1991/92	S. RUSSELL W. PUMP R. FORD T. BURNS R. O'BRYAN B. MILLER W. PUMP G. HUNT S. COOK	128* 126 120 100 116 110 137 122 115	2001/02 2001/02 2001/02 2002/03 2003/04 2003/04 2003/04 2003/04 2004/05	G FRICKER D.WARWICK G EVANS M BLACK C FOULKES C FOULKES G MUSGROVE R WILHELM P.VEITCH	135 128* 101* 117* 118 114 119 121* 148*	2012/13 2017/18 2017/18 2018/19 2018/19 2019/20 2019/20 2019/20 2019/20	J MOTTA C BEAVER L WILSON D FLEMING C WILKERSON T HARRUP T HAGLEY D CHARLESTON T HARRUP	159 125 269* ** 112 104* 148 118 104* 133*
C Grade 1986/87 1986/87 1986/87 1986/87 1987/88 1990/91 1991/92 1991/92 1991/92	S. RUSSELL W. PUMP R. FORD T. BURNS R. O'BRYAN B. MILLER W. PUMP G. HUNT S. COOK P. DUNCAN	128* 126 120 100 116 110 137 122 115 125*	2001/02 2001/02 2001/02 2002/03 2003/04 2003/04 2003/04 2003/04 2004/05 2004/05	G FRICKER D.WARWICK G EVANS M BLACK C FOULKES C FOULKES G MUSGROVE R WILHELM P.VEITCH	135 128* 101* 117* 118 114 119 121* 148* 114*	2012/13 2017/18 2017/18 2018/19 2018/19 2019/20 2019/20 2019/20 2019/20 2019/20	J MOTTA C BEAVER L WILSON D FLEMING C WILKERSON T HARRUP T HAGLEY D CHARLESTON T HARRUP	159 125 269* ** 112 104* 148 118 104* 133* 115*
C Grade 1986/87 1986/87 1986/87 1987/88 1990/91 1991/92 1991/92 1991/92 1991/92	S. RUSSELL W. PUMP R. FORD T. BURNS R. O'BRYAN B. MILLER W. PUMP G. HUNT S. COOK P. DUNCAN P. DUNSTAN	128* 126 120 100 116 110 137 122 115 125* 111*	2001/02 2001/02 2001/02 2002/03 2003/04 2003/04 2003/04 2003/04 2004/05 2004/05	G FRICKER D.WARWICK G EVANS M BLACK C FOULKES C FOULKES G MUSGROVE R WILHELM P.VEITCH P.VEITCH M HENDRICKS	135 128* 101* 117* 118 114 119 121* 148* 114* 135	2012/13 2017/18 2017/18 2018/19 2018/19 2019/20 2019/20 2019/20 2019/20 2019/20 2019/20	J MOTTA C BEAVER L WILSON D FLEMING C WILKERSON T HARRUP T HAGLEY D CHARLESTON T HARRUP D CHARLESTON T HARRUP	159 125 269* ** 112 104* 148 118 104* 133* 115* 126
C Grade 1986/87 1986/87 1986/87 1986/87 1987/88 1990/91 1991/92 1991/92 1991/92 1991/92 1991/92 1992/93	S. RUSSELL W. PUMP R. FORD T. BURNS R. O'BRYAN B. MILLER W. PUMP G. HUNT S. COOK P. DUNCAN P. DUNSTAN W. PUMP	128* 126 120 100 116 110 137 122 115 125* 111* 110	2001/02 2001/02 2001/02 2002/03 2003/04 2003/04 2003/04 2004/05 2004/05 2004/05	G FRICKER D.WARWICK G EVANS M BLACK C FOULKES C FOULKES G MUSGROVE R WILHELM P.VEITCH P.VEITCH M HENDRICKS G FOSTER	135 128* 101* 117* 118 114 119 121* 148* 114* 135 116*	2012/13 2017/18 2017/18 2018/19 2018/19 2019/20 2019/20 2019/20 2019/20 2019/20 2019/20 2019/20	J MOTTA C BEAVER L WILSON D FLEMING C WILKERSON T HARRUP T HAGLEY D CHARLESTON T HARRUP D CHARLESTON T HAGLEY T HAGLEY	159 125 269* ** 112 104* 148 118 104* 133* 115* 126 104*
C Grade 1986/87 1986/87 1986/87 1987/88 1990/91 1991/92 1991/92 1991/92 1991/92 1991/92 1992/93 1993/94	S. RUSSELL W. PUMP R. FORD T. BURNS R. O'BRYAN B. MILLER W. PUMP G. HUNT S. COOK P. DUNCAN P. DUNSTAN W. PUMP D. CANTY	128* 126 120 100 116 110 137 122 115 125* 111* 110 101*	2001/02 2001/02 2001/02 2002/03 2003/04 2003/04 2003/04 2004/05 2004/05 2004/05 2004/05 2005/06	G FRICKER D.WARWICK G EVANS M BLACK C FOULKES C FOULKES G MUSGROVE R WILHELM P.VEITCH P.VEITCH M HENDRICKS G FOSTER B SANDY	135 128* 101* 117* 118 114 119 121* 148* 114* 135 116* 102	2012/13 2017/18 2017/18 2018/19 2018/19 2019/20 2019/20 2019/20 2019/20 2019/20 2019/20 2019/20 2019/20 2019/20	J MOTTA C BEAVER L WILSON D FLEMING C WILKERSON T HARRUP T HAGLEY D CHARLESTON T HARRUP D CHARLESTON T HAGLEY T HAGLEY S WEBLRY	159 125 269* ** 112 104* 148 118 104* 133* 115* 126 104* 116
C Grade 1986/87 1986/87 1986/87 1986/87 1987/88 1990/91 1991/92 1991/92 1991/92 1991/92 1991/92 1991/94 1994/95	S. RUSSELL W. PUMP R. FORD T. BURNS R. O'BRYAN B. MILLER W. PUMP G. HUNT S. COOK P. DUNCAN P. DUNSTAN W. PUMP D. CANTY P. VEITCH	128* 126 120 100 116 110 137 122 115 125* 111* 110 101* 102*	2001/02 2001/02 2001/02 2002/03 2003/04 2003/04 2003/04 2004/05 2004/05 2004/05 2004/05 2005/06	G FRICKER D.WARWICK G EVANS M BLACK C FOULKES C FOULKES G MUSGROVE R WILHELM P.VEITCH P.VEITCH M HENDRICKS G FOSTER B SANDY C McDONALD	135 128* 101* 117* 118 114 119 121* 148* 114* 135 116* 102 121	2012/13 2017/18 2017/18 2018/19 2018/19 2019/20 2019/20 2019/20 2019/20 2019/20 2019/20 2019/20	J MOTTA C BEAVER L WILSON D FLEMING C WILKERSON T HARRUP T HAGLEY D CHARLESTON T HARRUP D CHARLESTON T HAGLEY T HAGLEY	159 125 269* ** 112 104* 148 118 104* 133* 115* 126 104*
C Grade 1986/87 1986/87 1986/87 1986/87 1987/88 1990/91 1991/92 1991/92 1991/92 1991/92 1992/93 1993/94 1994/95	S. RUSSELL W. PUMP R. FORD T. BURNS R. O'BRYAN B. MILLER W. PUMP G. HUNT S. COOK P. DUNCAN P. DUNSTAN W. PUMP D. CANTY P. VEITCH B. ARTHUR	128* 126 120 100 116 110 137 122 115 125* 111* 110 101* 102* 154*	2001/02 2001/02 2001/02 2002/03 2003/04 2003/04 2003/04 2004/05 2004/05 2004/05 2004/05 2005/06 2005/06	G FRICKER D.WARWICK G EVANS M BLACK C FOULKES C FOULKES G MUSGROVE R WILHELM P.VEITCH P.VEITCH M HENDRICKS G FOSTER B SANDY C McDONALD P.VEITCH	135 128* 101* 117* 118 114 119 121* 148* 114* 135 116* 102 121 101	2012/13 2017/18 2017/18 2018/19 2018/19 2019/20 2019/20 2019/20 2019/20 2019/20 2019/20 2019/20 2020/21 2020/21	J MOTTA C BEAVER L WILSON D FLEMING C WILKERSON T HARRUP T HAGLEY D CHARLESTON T HARRUP D CHARLESTON T HAGLEY T HAGLEY S WEBLRY	159 125 269* ** 112 104* 148 118 104* 133* 115* 126 104* 116
C Grade 1986/87 1986/87 1986/87 1986/87 1987/88 1990/91 1991/92 1991/92 1991/92 1991/92 1991/92 1991/92 1994/95 1994/95	S. RUSSELL W. PUMP R. FORD T. BURNS R. O'BRYAN B. MILLER W. PUMP G. HUNT S. COOK P. DUNCAN P. DUNSTAN W. PUMP D. CANTY P. VEITCH B. ARTHUR M. PAYNE	128* 126 120 100 116 110 137 122 115 125* 111* 110 101* 102* 154* 104	2001/02 2001/02 2001/02 2002/03 2003/04 2003/04 2003/04 2004/05 2004/05 2004/05 2005/06 2005/06 2005/06	G FRICKER D.WARWICK G EVANS M BLACK C FOULKES C FOULKES G MUSGROVE R WILHELM P.VEITCH P.VEITCH M HENDRICKS G FOSTER B SANDY C McDONALD P.VEITCH B SANDY	135 128* 101* 117* 118 114 119 121* 148* 114* 135 116* 102 121 101 107*	2012/13 2017/18 2017/18 2017/18 2018/19 2018/19 2019/20 2019/20 2019/20 2019/20 2019/20 2019/20 2019/20 2020/21 2020/21	J MOTTA C BEAVER L WILSON D FLEMING C WILKERSON T HARRUP T HAGLEY D CHARLESTON T HARRUP D CHARLESTON T HAGLEY T HAGLEY S WEBLRY M PAYNE	159 125 269* ** 112 104* 148 118 104* 133* 115* 126 104* 116 115
C Grade 1986/87 1986/87 1986/87 1986/87 1987/88 1990/91 1991/92 1991/92 1991/92 1991/92 1991/92 1994/95 1994/95 1994/95	S. RUSSELL W. PUMP R. FORD T. BURNS R. O'BRYAN B. MILLER W. PUMP G. HUNT S. COOK P. DUNCAN P. DUNSTAN W. PUMP D. CANTY P. VEITCH B. ARTHUR M. PAYNE C. WELLS	128* 126 120 100 116 110 137 122 115 125* 111* 110 101* 102* 154* 104 101*	2001/02 2001/02 2001/02 2002/03 2003/04 2003/04 2003/04 2004/05 2004/05 2004/05 2004/05 2005/06 2005/06 2005/06 2005/06	G FRICKER D.WARWICK G EVANS M BLACK C FOULKES C FOULKES G MUSGROVE R WILHELM P.VEITCH M.HENDRICKS G FOSTER B SANDY C McDONALD P.VEITCH B SANDY	135 128* 101* 117* 118 114 119 121* 148* 114* 135 116* 102 121 101 107* 200*	2012/13 2017/18 2017/18 2017/18 2018/19 2018/19 2019/20 2019/20 2019/20 2019/20 2019/20 2019/20 2019/20 2020/21 2020/21 U/14 1988/89	J MOTTA C BEAVER L WILSON D FLEMING C WILKERSON T HARRUP T HAGLEY D CHARLESTON T HARRUP D CHARLESTON T HAGLEY S WEBLRY M PAYNE J. McGRATH	159 125 269* ** 112 104* 148 118 104* 133* 115* 126 104* 116 115
C Grade 1986/87 1986/87 1986/87 1986/87 1987/88 1990/91 1991/92 1991/92 1991/92 1991/92 1992/93 1993/94 1994/95 1994/95 1994/95 1995/96	S. RUSSELL W. PUMP R. FORD T. BURNS R. O'BRYAN B. MILLER W. PUMP G. HUNT S. COOK P. DUNCAN P. DUNSTAN W. PUMP D. CANTY P. VEITCH B. ARTHUR M. PAYNE C. WELLS D. CANTY	128* 126 120 100 116 110 137 122 115 125* 111* 110 101* 102* 154* 104 101* 104*	2001/02 2001/02 2001/02 2002/03 2003/04 2003/04 2003/04 2004/05 2004/05 2004/05 2005/06 2005/06 2005/06 2005/06 2005/06 2005/06	G FRICKER D.WARWICK G EVANS M BLACK C FOULKES C FOULKES G MUSGROVE R WILHELM P.VEITCH M.HENDRICKS G FOSTER B SANDY C McDONALD P.VEITCH B SANDY B SANDY P DUNCAN	135 128* 101* 117* 118 114 119 121* 148* 114* 135 116* 102 121 101 107* 200* 117*	2012/13 2017/18 2017/18 2018/19 2018/19 2019/20 2019/20 2019/20 2019/20 2019/20 2019/20 2019/20 2019/20 2019/20 2019/20 2019/20 2019/20 2020/21 2020/21	J MOTTA C BEAVER L WILSON D FLEMING C WILKERSON T HARRUP T HAGLEY D CHARLESTON T HARRUP D CHARLESTON T HAGLEY S WEBLRY M PAYNE J. McGRATH S.SANDERS	159 125 269* ** 112 104* 148 118 104* 133* 115* 126 104* 116 115
C Grade 1986/87 1986/87 1986/87 1986/87 1987/88 1990/91 1991/92 1991/92 1991/92 1991/92 1991/92 1994/95 1994/95 1994/95 1994/95 1995/96 1997/98	S. RUSSELL W. PUMP R. FORD T. BURNS R. O'BRYAN B. MILLER W. PUMP G. HUNT S. COOK P. DUNCAN P. DUNSTAN W. PUMP D. CANTY P. VEITCH B. ARTHUR M. PAYNE C. WELLS D. CANTY P. VEITCH	128* 126 120 100 116 110 137 122 115 125* 111* 110 101* 102* 154* 104 101* 104* 242*	2001/02 2001/02 2001/02 2002/03 2003/04 2003/04 2003/04 2004/05 2004/05 2004/05 2004/05 2005/06 2005/06 2005/06 2005/06 2005/06 2005/06 2006/07	G FRICKER D.WARWICK G EVANS M BLACK C FOULKES C FOULKES G MUSGROVE R WILHELM P.VEITCH M HENDRICKS G FOSTER B SANDY C McDONALD P.VEITCH B SANDY P DUNCAN T HARRUP	135 128* 101* 117* 118 114 119 121* 148* 114* 135 116* 102 121 101 107* 200* 117* 115	2012/13 2017/18 2017/18 2017/18 2018/19 2018/19 2019/20 2019/20 2019/20 2019/20 2019/20 2019/20 2019/20 2020/21 2020/21 U/14 1988/89	J MOTTA C BEAVER L WILSON D FLEMING C WILKERSON T HARRUP T HAGLEY D CHARLESTON T HARRUP D CHARLESTON T HAGLEY S WEBLRY M PAYNE J. McGRATH	159 125 269* ** 112 104* 148 118 104* 133* 115* 126 104* 116 115
C Grade 1986/87 1986/87 1986/87 1986/87 1987/88 1990/91 1991/92 1991/92 1991/92 1991/92 1991/92 1994/95 1994/95 1994/95 1994/95 1995/96 1997/98	S. RUSSELL W. PUMP R. FORD T. BURNS R. O'BRYAN B. MILLER W. PUMP G. HUNT S. COOK P. DUNCAN P. DUNSTAN W. PUMP D. CANTY P. VEITCH B. ARTHUR M. PAYNE C. WELLS D. CANTY P. VEITCH P. VEITCH	128* 126 120 100 116 110 137 122 115 125* 111* 110 101* 102* 154* 104 101* 104* 242* 123	2001/02 2001/02 2001/02 2002/03 2003/04 2003/04 2003/04 2004/05 2004/05 2004/05 2004/05 2005/06 2005/06 2005/06 2005/06 2005/06 2005/06 2006/07 2006/07	G FRICKER D.WARWICK G EVANS M BLACK C FOULKES C FOULKES G MUSGROVE R WILHELM P.VEITCH M HENDRICKS G FOSTER B SANDY C McDONALD P.VEITCH B SANDY B SANDY P DUNCAN T HARRUP M WILKSCH	135 128* 101* 117* 118 114 119 121* 148* 114* 135 116* 102 121 101 107* 200* 117* 115 101	2012/13 2017/18 2017/18 2017/18 2018/19 2018/19 2019/20 2019/20 2019/20 2019/20 2019/20 2019/20 2019/20 2019/20 2019/20 2019/20 2019/20 2020/21 2020/21 U/14 1988/89 1997/98 2015/16	J MOTTA C BEAVER L WILSON D FLEMING C WILKERSON T HARRUP T HAGLEY D CHARLESTON T HARRUP D CHARLESTON T HAGLEY S WEBLRY M PAYNE J. McGRATH S.SANDERS	159 125 269* ** 112 104* 148 118 104* 133* 115* 126 104* 116 115
C Grade 1986/87 1986/87 1986/87 1986/87 1987/88 1990/91 1991/92 1991/92 1991/92 1991/92 1991/92 1994/95 1994/95 1994/95 1995/96 1997/98 1997/98	S. RUSSELL W. PUMP R. FORD T. BURNS R. O'BRYAN B. MILLER W. PUMP G. HUNT S. COOK P. DUNCAN P. DUNSTAN W. PUMP D. CANTY P. VEITCH B. ARTHUR M. PAYNE C. WELLS D. CANTY P.VEITCH P.VEITCH D.WARWICK	128* 126 120 100 116 110 137 122 115 125* 111* 110 101* 102* 154* 104 101* 104* 242* 123 229*	2001/02 2001/02 2001/02 2002/03 2003/04 2003/04 2003/04 2004/05 2004/05 2004/05 2005/06 2005/06 2005/06 2005/06 2005/06 2005/06 2006/07 2006/07 2006/07 2006/07	G FRICKER D.WARWICK G EVANS M BLACK C FOULKES C FOULKES G MUSGROVE R WILHELM P.VEITCH P.VEITCH M HENDRICKS G FOSTER B SANDY C McDONALD P.VEITCH B SANDY P DUNCAN T HARRUP M WILKSCH C McDONALD	135 128* 101* 117* 118 114 119 121* 148* 114* 135 116* 102 121 101 107* 200* 117* 115 101 134*	2012/13 2017/18 2017/18 2018/19 2018/19 2019/20 2019/20 2019/20 2019/20 2019/20 2019/20 2019/20 2019/20 2019/20 2019/20 2019/20 2020/21 2020/21 U/14 1988/89 1997/98 2015/16	J MOTTA C BEAVER L WILSON D FLEMING C WILKERSON T HARRUP T HAGLEY D CHARLESTON T HARRUP D CHARLESTON T HAGLEY S WEBLRY M PAYNE J. McGRATH S.SANDERS N HARRUP	159 125 269* ** 112 104* 148 118 104* 133* 115* 126 104* 116 115 100* 108* 104*
C Grade 1986/87 1986/87 1986/87 1986/87 1987/88 1990/91 1991/92 1991/92 1991/92 1991/92 1991/92 1994/95 1994/95 1994/95 1994/95 1995/96 1997/98 1997/98	S. RUSSELL W. PUMP R. FORD T. BURNS R. O'BRYAN B. MILLER W. PUMP G. HUNT S. COOK P. DUNCAN P. DUNSTAN W. PUMP D. CANTY P. VEITCH B. ARTHUR M. PAYNE C. WELLS D. CANTY P.VEITCH P.VEITCH D.WARWICK D.WARWICK	128* 126 120 100 116 110 137 122 115 125* 111* 110 101* 102* 154* 104 101* 104* 242* 123 229* 110	2001/02 2001/02 2001/02 2002/03 2003/04 2003/04 2003/04 2004/05 2004/05 2004/05 2004/05 2005/06 2005/06 2005/06 2005/06 2005/06 2006/07 2006/07 2006/07 2006/07 2007/08 2008/09	G FRICKER D.WARWICK G EVANS M BLACK C FOULKES C FOULKES G MUSGROVE R WILHELM P.VEITCH M HENDRICKS G FOSTER B SANDY C McDONALD P.VEITCH B SANDY T HARRUP M WILKSCH C McDONALD C McDONALD	135 128* 101* 117* 118 114 119 121* 148* 114* 135 116* 102 121 101 107* 200* 117* 115 101 134* 131*	2012/13 2017/18 2017/18 2017/18 2018/19 2018/19 2019/20	J MOTTA C BEAVER L WILSON D FLEMING C WILKERSON T HARRUP T HAGLEY D CHARLESTON T HARRUP D CHARLESTON T HAGLEY S WEBLRY M PAYNE J. McGRATH S.SANDERS N HARRUP K. WELLS	159 125 269* ** 112 104* 148 118 104* 133* 115* 126 104* 116 115 100* 108* 104*
C Grade 1986/87 1986/87 1986/87 1986/87 1987/88 1990/91 1991/92 1991/92 1991/92 1991/92 1991/92 1994/95 1994/95 1994/95 1995/96 1997/98 1997/98	S. RUSSELL W. PUMP R. FORD T. BURNS R. O'BRYAN B. MILLER W. PUMP G. HUNT S. COOK P. DUNCAN P. DUNSTAN W. PUMP D. CANTY P. VEITCH B. ARTHUR M. PAYNE C. WELLS D. CANTY P.VEITCH P.VEITCH D.WARWICK	128* 126 120 100 116 110 137 122 115 125* 111* 110 101* 102* 154* 104 101* 104* 242* 123 229*	2001/02 2001/02 2001/02 2002/03 2003/04 2003/04 2003/04 2004/05 2004/05 2004/05 2005/06 2005/06 2005/06 2005/06 2005/06 2005/06 2006/07 2006/07 2006/07 2006/07	G FRICKER D.WARWICK G EVANS M BLACK C FOULKES C FOULKES G MUSGROVE R WILHELM P.VEITCH P.VEITCH M HENDRICKS G FOSTER B SANDY C McDONALD P.VEITCH B SANDY P DUNCAN T HARRUP M WILKSCH C McDONALD	135 128* 101* 117* 118 114 119 121* 148* 114* 135 116* 102 121 101 107* 200* 117* 115 101 134*	2012/13 2017/18 2017/18 2018/19 2018/19 2019/20 2019/20 2019/20 2019/20 2019/20 2019/20 2019/20 2019/20 2019/20 2019/20 2019/20 2020/21 2020/21 U/14 1988/89 1997/98 2015/16	J MOTTA C BEAVER L WILSON D FLEMING C WILKERSON T HARRUP T HAGLEY D CHARLESTON T HARRUP D CHARLESTON T HAGLEY S WEBLRY M PAYNE J. McGRATH S.SANDERS N HARRUP	159 125 269* ** 112 104* 148 118 104* 133* 115* 126 104* 116 115 100* 108* 104*

FACTS ABOUT CATS

#	This year CATS Cricket Club used 50 different players across its Senior Mens competition
	down from 68 different players last year

- # 20 different players were used in A grade this season, down from last years 24
- # 29 different players were used in B grade this season, down from last years 43
- # 27 different players were used in C grade this season, down from last seasons 44
- # Paul Veitch overtook Chris Foulkes as the leading run scorer in C grade
- # This year there were a total of 101 sixes hit across the senior men competition.
 This is down from last years 133.
- # This year the Senior Mens sides scored a combined total of 51 ducks, which is an improvement froms last seasons total of 60
- # The quickest century in CATS history belongs to Derek Connelly, who took 38 minutes to score 108 against Toongabbie in the 1987/88 season. He hit 11 sixes and 7 fours
- Prior to this season, the longest recorded innings by a CATS batsmen was Rob Clough with 5 hours and 37 minutes to help CATS win their first ever Premiership.
 That amazing record was broken by Nathan Harrup this season during CATS maiden A grade Premiership win over Moe. Nathan's innings lasted 5 hours and 48 minutes.
- # This season, A grade equalled the record for the most players score over 200 runs in a season with 7 players. This was previously done in the 91/92 season.

 However, they set a new record for the most batsmen (5) to score over 300 runs, previously this record was 3 batsmen.
- # This season Davin Charleston served his 5th season as Club Coach, which is the most by any person.

FACTS ABOUT CATS

This Season, there have been a number of personal milestones reached by players that they may not be aware of. Congratulations to the players below on the following.

David Cooper	3500	Club	Runs
Davin Charleston	3500	Club	Runs
Jason Motta	3500	Club	Runs
Jamie Cochrane	2500	Club	Runs
Matthew Payne	2500	Club	Runs
Steve Webley	2000	Club	Runs
Tom Hagley	1000	Club	Runs
Nathan Harrup	1000	Club	Runs
Michael Chapman	100	Club	Wickets
Ben Julin	100	Club	Wickets
Vaughan Penrose	100	Club	Wickets
Harry Cooper	50	Club	Wickets
Tony Harrup	50	Club	Wickets
Cameron McDonald	50	Club	Wickets
Dylan Keyhoe	50	Club	Catches
Josh Keyhoe	2500	A Grade	Runs
Tinashe Panyangara	2500	A Grade	Runs
Ben Julin	2000	A Grade	Runs
Jamie Cochrane	1500	A Grade	Runs
Callum Stewart	1000	A Grade	Runs
Nathan Harrup	500	A Grade	Runs
Jamie Cochrane	100	A Grade	Games
Ben Julin	100	A Grade	Wickets
Tinashe Panyangara	100	A Grade	Wickets
Callum Stewart	100	A Grade	Wickets
Jason Motta	2500	B Grade	Runs
Brad Foster	2000	B Grade	Runs
Paul Veitch	3000	C Grade	Runs
Luke Wilson	1500	C Grade	Runs
Steve Webley	500	C Grade	Runs

CATS CC OVERALL STAT LEADERS

Runs		Not Outs		Batting av	verage (20 innings N	<u>/linimum)</u>
7774	Paul Veitch	81	Brad Foster	62.95	Davin Charleston	
5822	Rob Clough	49	John Black	47.20	Brett Sandy	
4759	Brad Foster	42	Norm Fleming	37.42	Terry Fawcett	
4691	Craig McDonald	38	David Cooper	33.16	Tony Harrup	
4053	Ben Richardson	37	Gary Foster	32.53	Rob Clough	
3605	David Cooper	36	Paul Veitch	32.52	Tom Hagley	
3525	Davin Charleston	36	Davin Charleston	31.62	Jack Marshall	
3508	Jason Motta	33	Andrew England	29.23	Matt Murphy	
3479	Rory Hare	33	Peter Morris	27.90	Ray Hare	
3246	Ace Wilhelm	32	Peter Duncan	27.68	Glen Broughton	
3233	Darren Warwick	31	Don Saunders	27.65	Eric Fleming	
3222	Kristan Wells	31	Vaughan Penrose	27.50	Tony Schoonderbeek	
wickets		Overs (mir	nimum 1000 <u>)</u>	Bowling e	economy (200 over	Min.)
478	Brad Foster	3075.3	Brad Foster	1.13	Col Scammell	(365.2)
276	Andrew England	1547.2	Norm Fleming	2.09	Callum Stewart	(576)
254	Norm Fleming	1452.1	Don Saunders	2.18	Eric Fleming	(1169.1)
234	Luke Bence	1419.1	Andrew England	2.26	Laurie Marks	(1177.4)
224	Jason Motta	1273.2	Peter Morris	2.30	Kristan Wells	(746.3)
215	Gary Foster	1227.3	Aaron McDonald	2.31	Stephen Morgan	(343.3)
207	Bill Miller	1222	Jason Motta	2.36	Davin Charleston	(876.4)
203	Peter Morris	1211.3	Luke Bence	2.41	John Black	(984.4)
183	Aaron McDonald	1177.4	Laurie Marks	2.43	Michael Bloomfield	(1140.3)
156	Laurie Marks	1169.1	Eric Fleming	2.47	Peter Morris	(1273.2)
155	Eric Fleming	1140.3	Michael Bloomfield	2.47	Ben Williams	(237.1)
149	Davin Charleston	1117.5	Bill Miller	2.56	Kevin Vivian	(460.5)
149	Don Saunders	1092.2	Gary Foster			
Maidens		<u>Catches</u>		<u>Stumping</u>	s (minimum 10)	
777	Brad Foster	253	Rob Clough	46	Craig McDonald	
357	Norm Fleming	176	Craig McDonald	37	David Cooper	
327	Peter Morris	147	David Cooper	32	Rob Clough	
311	Don Saunders	144	Tim Derham	22	Corey Beaver	
296	Davin Charleston	132	Brad Foster	20	Jamie Cochrane	
295	Laurie Marks	123	Paul Veitch	15	Dylan Keyhoe	
261	Michael Bloomfield	118	Jamie Cochrane	14	Nigel Foenander	
251	John Black	98	Grant Musgrove	12	Evan Sheekey	
240	Andrew England	86	Ace Wilhelm	11	Richard Ford	
235	Bill Miller	82	Nigel Foenander			
234	Jason Motta	80	Marty Anthofer			
226	Aaron McDonald	77	Aaron Carroll			

GAMES PLAYED

		300+ GAMES	Brad Foster Paul Veitch	338 321		
		250+ GAMES	Dave Cooper	259		
		200+	Ace Wilhelm	220		
		GAMES	Tim Derham Jason Motta	212 201		
150+	Craig McDonald	1 199	Marty Anthofer	168	Ben Richardson	157
GAMES	Robert Clough	188	Jamie Cochrane	162	Rory Hare	153
	Luke Bence	186	William Miller	160	Andrew England	150
	Dale Fleming	172	Matt Payne	158	Vaughan Penrose	150
100+ GAMES						
Peter Dui	ncan	144	Nigel Foenander	127	Don Saunders	112
John Blad	ck	142	Brett Carroll	124	Rudi Bence	111
Darren W	/awrick	142	Theo Thiessling	121	Eric Fleming	110
Michael 1	Bloomfield	139	Blair Turnbull	120	Aaron McDonald	110
Norm Fle	eming	136	Nick Turnbull	119	Steve Webley	109
Kristan V	Vells	131	Glen Hunt	119	Tony Cooper	108
Chris Fou	ılkes	130	Grant Musgrove	117	Tom Fleming	108
Mark He	ndricks	129	Gary Foster	116	Peter Morris	107
Cameron	n McDonald	129	Bob Allen	115	Ray Burgess	102
			Clinton Wells	114		
Those V	Vho Played This	Year				
Declan W	Vilson	92	Tinashe Panyangara	54	Matthew Carstein	25
Davin Ch	arleston	87	Callum Stewart	54	Eric Porigneaux	23
Jack Blyt	hman	86	Harry Cooper	49	Mark Carstein	21
Ben Julin	l	86	Dylan Keyhoe	46	Jesse Selwyn	17
Nathan H	larrup	82	Colby Schmidt	42	Daniel Carstein	15
Michael (Chapman	79	Tom Hagley	40	Jordan Pickersgill	15
Luke Wil	son	79	Shane Mustoe	39	Tyler Brown	14
Tony Har	•	73	Sam Gissara	36	Darren Brain	13
Corey Be	eaver	70	Bresciano Wilson	32	Josh Moore	8
Josh Key		61	Ben Hagley	30	Jesse Stevenson	6
Leigh Za	mmitt	56	Derek Hepburn	30	Brody Stevenson	2
			Stuart Stevenson	25		

PREMIERSHIP PLAYERS



Jamie Cochrane

With over 100 A grade games under his belt, Jamie has paved the way this season, alongside his opening partner, for what has been a dominant season for CATS with the Bat. A hard-hitting Left hander that plays very well in the V, Jamie has had his best season yet. Jamie and opening partner Josh broke the A grade record for the 1st wicket partnership this season, which stood for 21 years. Jamie's form this season earnt himself a spot in the 1 & 2 Day A grade Team of the Year. Jamie has spent over half his life out at the cattery, playing 70% of his senior career in the A grade side. Winning this year makes him one of the few dual premiership players at CATS.

Josh Keyhoe

After taking a year off last season, Josh hit the pitch running this year with his form earning himself spots in the 1 day team of the year, as well as the 1 & 2 day team of the year. Falling agonisingly short (28 runs) of the CATS A Grade record, for most runs in a season, josh's 555 runs @ 39.64 is one of the best seasons a CATS opener has had. A stocky, powerful right handed batsman, his aggression and control helped set the tone in a lot of the games this season. As mentioned above, Josh and opening partner Jamie broke the 21 year old A grade record for the 1st wicket partnership this season, beating it by 34 runs. Josh's form also saw him make and celebrate his first Century for CATS, scoring 128, with nineteen 4's and six 6's.



Ben Julin

In what he might think has been a fairly quiet year for himself, Ben has still managed to be one of 5 A grade batsmen to make over 300 runs this season and took 15 wickets to boot. Leading the Club to its first A grade premiership, Ben now joins the very small company of premiership captains out at Callignee and Traralgon South Cricket Club. Coming out the cattery in the 2015/2016 season, Ben, a magnificent player of any sort of delivery, scored his 2000th A grade run for CATS this year, taking him to 6th overall in A Grade. His form with the bat this year, saw ben selected as a batsman in the LVDCL 1 & 2 Day Team of the year.

PREMIERSHIP PLAYERS



Nathan Harrup

Newly termed 'the prince of the Cattery', Nathan has spent almost half his life as a CATS player. Always showing talent and promise all through his junior years, it was amazing to see that he saved his best innings, to what was arguably the most important cricketing game of his life, thus far. An innings that lasted 280 balls and 5 hours and 48 minutes, it was an innings that will not be forgotten by spectators any time soon. An excellent timer of the ball, it was great to see Nathan have his best season with the bat in A grade this year. We look forward to seeing what Nathan produces in future years to come.

Tinashe Panyangara

The King. What more can be said.

Callignee and Traralgon South Cricket Club has been very lucky and privileged to have someone of Tinashe's calibre and cricketing experience in their ranks. If it wasn't Callum's thunderbolt getting you out, it was the wise (not quite old) man at the other end. A bowler capable of swinging it both ways, it would only take T a few balls to figure a batsman out. Whether he used this knowledge to his own advantage or passed that information onto a fellow CATS bowler, sooner, rather than later, that batsmen would be walking back to the sheds. Tinashe's stella year this year, saw him selected in the 1 day Team of the Year as an all-rounder, as well as being selected as a bowler (number 10 bat) in the 1 & 2 day Team of the year. Any side would be thrilled to have their number 10 score almost 400 runs at an average of over 40. To top this off, Tinashe won the LVDCL A Grade Bowling Average.





Callum Stewart

With a smooth, flowing action that has had him described as the Rolls Royce of bowling, no one received more hype before the Grand Final than Callum, but as he went on to prove, that hype was easily warranted. An amazing display of batting on day one, followed by one of the more devastating spells of bowling many have seen on day two, "Arguably the classiest" (Latrobe Valley Express) Callum more than earnt himself Man of the Match on Grand Final Day. You'd be hard pressed to find a club anywhere in Gippsland with a better opening bowling duo than Callum and Tinashe. His feats this season saw Callum selected in the 1 & 2 day Team of the Year (number 11 bat), for his outstanding season, like Tinashe, you'd be happy to have Callum walking in at 11 when he'd made almost 400 runs at a near 30 average. At the end of this season, Callum along with Tinashe, moved to equal 6th overall for A grade wickets taken for CATS, with 120 at an amazing average of 10.01.

PREMIERSHIP PLAYERS



Tyler Brown

What a season!

The new recruit to the cattery this year, Tyler fit in perfectly to the premiership side. A natural sportsman according to many, Tyler showed us what he was capable of in the semi final, with his chanceless 104 off a 65 over stay. Superb cover driving, coupled with perfect temperament, Tyler helped lift the A Grade side to its highest ever match total, beating the old record by 40 runs. Whilst his season wasn't as fruitful as he might've liked, coming back to cricket after a few years off, he still managed to make over 250 runs as well as taking 7 wickets, in a few spells here and there. We hope Tyler has enjoyed his first season at Callignee and Traralgon South Cricket Club and look forward to welcoming him back next season.

Dylan Keyhoe

You'd be pretty happy to have Dylan walk in as your wicketkeeper batsman. A flamboyant and hard hitting young man, Dylan was more than capable of coming in late in an innings and scoring some quickfire runs, hitting a six or two along the way. But it wasn't Dylan's batting that saw him selected as the 1 & 2 Day team of the year wicketkeeper. Quick hands and super tidy glovework behind the stumps all year long, saw him finish the season with 23 catches and 4 stumpings. Im sure Dylan will tell you it would be more stumpings, if those quick bowlers weren't too busy snicking people off for him to catch. It was good to see Dylan follow up his team of the year last season, with another one this year. Not only has Dylan become one of the 11 A Grade premiership player that CATS has, he got to do it alongside his brother, which we're sure makes it that little bit more special.



C.C.

Sam Gissara

Find a kid with more confidence (also a little arrogance) than young Sammy Gissara. The little man wearing the 00 on the back of his kit loves his cricket more than most, because when he's not out there playing on gameday or training in the nets on a Tuesday or Thursday, you'll find him either in the nets, or on the centre wicket playing some form of backyard cricket with mates. Sam is lucky enough that he can say he won two premierships this season, wining his under 16's grand final a couple of weeks earlier. Hopefully the big dance that happen at Yinnar a few weeks later, will hold that little bit more significance in his heart. Sam's year with the ball saw him take 14 wickets as well as new career best senior figures with 4/13. A future leader for the CATS CC we look forward to seeing what Sam produces in the years to come.

PREMIERSHIP PLAYERS



Jack Blythman

You'd be hard pressed to find someone who holds themselves to a higher standard than Jack. One of, if not the hardest worker at CATS, Jack spent countless hours bowling ball after ball in the off season. Coupled with spending hours in front of the bowling machine at the Moe indoor centre improving his batting, Jack has entered this season in the best shape he's been in, since coming to the Cattery in the 2015/2016 season. Often practising change up deliveries to unsuspecting batsmen in the nets, Jack's figures in the semi-final and snaring one of the prized wickets in the grand final were a good reward for all the effort he has put in. Exciting life opportunities await Jack as he moves to Melbourne, it was perfect reward for effort that Jacks last game for CATS be a premiership win.


Harry Cooper

4 years ago, if you looked at the little kid who ran you out a drink at the end of an over or when a wicket fell, and said to yourself, that kid is going to be a CATS A grade premiership player in a couple of years, you'd be hard pressed to find someone to believe you. Fast forward a couple of years, a bowling arm change after the coach told him no more right arm chucking, being taken under his wing by the left arm spin wizard Englishman, Harry has improved beyond anyone's wildest dreams. Bowling the same arm and type of spin as your captain, might seem like a mistake to some, but Harry clearly brought something different to the bowling crease and had the confidence of his captain, snaring himself 13 wickets for the season. Never afraid to bowl it up there to the best, Harry's effort and will to improve have seen him become an A grade premiership player at the cricket club that has become his second home.

























































MANNYS MARKET TRARALGON

39-41 Post Office Place Traralgon Phone 5174 8910



PLUMBING

0402 077 605

- **♦ PLUMBING**
- GASFITTING
- **♦ ROOFING**







DNB

www.dnbcricket.com.au

Custom Cricket Bats
Bat Repairs & Protective Equipment
Alterations & Re Handles







CATS Cricket Club are proud to be an active participant of the





THE CARROLL FAMILY

